CAPITAL UNIVERSITY OF SCIENCE AND TECHNOLOGY, ISLAMABAD



Outcomes of Person-organization Misfit; Examining the Mechanism through Workplace Loneliness and the Conditional Effects of Facades of Conformity

by

Ayesha Babar

A thesis submitted in partial fulfillment for the degree of Master of Science

in the

Faculty of Management & Social Sciences

Department of Management Sciences

Copyright © 2018 by Ayesha Babar

All rights reserved. No part of the material protected by this copyright notice may be reproduced or utilized in any form or by any means, electronic or mechanical including photocopy, recording or by any information storage and retrieval system without the permission from the author.

This humble effort The fruit of studies and thoughts

Dedicated to

My parents, sisters and teachers Especially my supervisor

Who always inspired and encouraged me to get on to higher ideals of life.



CAPITAL UNIVERSITY OF SCIENCE & TECHNOLOGY ISLAMABAD

CERTIFICATE OF APPROVAL

Outcomes of Person-organization Misfit; Examining the Mechanism through Workplace Loneliness and the Conditional Effects of Facades of Conformity

by Ayesha Babar (MMS171014)

THESIS EXAMINING COMMITTEE

S. No.	Examiner	Name	Organization
(a)	External Examiner	Dr. Khurram Shahzad	Riphah International
			University, Islamabad.
(b)	Internal Examiner	Dr. Mueen Aizaz Zafar	CUST, Islamabad
(c)	Supervisor	Dr. Sajid Bashir	CUST, Islamabad
	_	Dr. Sajid Bashir	

Thesis Supervisor September, 2018

Dr. Sajid Bashir Head Dept. of Management Sciences September, 2018 Dr. Arshad Hassan

Dean

Faculty of Management & Social Sciences

September, 2018

iv

Author's Declaration

I, Ayesha Babar hereby state that my MS thesis titled "Outcomes of Person-

organization Misfit; Examining the Mechanism through Workplace Lone-

liness and the Conditional Effects of Facades of Conformity" is my own

work and includes no material that has already been accepted for the award of any

degree or Diploma in any university. I confirm to the best of my knowledge that

the thesis includes no material previously been published or written by any other

person, except where due reference is made in the text of the thesis and has not

been submitted previously by me for taking any degree from Capital University

of Science and Technology, Islamabad or anywhere else in the country/abroad.

At any time if my statement is found to be incorrect even after my graduation,

the University has the right to withdraw my MS Degree.

(Ayesha Babar)

Registration No: MMS171014

V

Plagiarism Undertaking

I solemnly declare that research work presented in this thesis titled "Outcomes

of Person-organization Misfit; Examining the Mechanism through Work-

place Loneliness and the Conditional Effects of Facades of Conformity"

is solely my research work with no significant contribution from any other person.

Small contribution/help wherever taken has been dully acknowledged and that

complete thesis has been written by me.

I understand the zero-tolerance policy of the HEC and Capital University of Sci-

ence and Technology towards plagiarism. Therefore, I as an author of the above

titled thesis declare that no portion of my thesis has been plagiarized and any

material used as reference is properly referred/cited.

I undertake that if I am found guilty of any formal plagiarism in the above titled

thesis even after award of MS Degree, the University reserves the right to with-

draw/revoke my MS degree and that HEC and the University have the right to

publish my name on the HEC/University website on which names of students are

placed who submitted plagiarized work

(Ayesha Babar)

Registration No: MMS171014

Acknowledgements

I felt myself inept as have lost my words, words to thanks **The Creator**, **The Master of Universe**, who gave me the courage and will to summon my efforts and to put my all efforts enclosed in this presentable form. My eyes are full of tears and the diction has lost its identity to humbly express gratitude to the teacher, the lamp, The Holy Prophet **Hazrat Muhammed (S.A.W)** who gave the mankind a vision, a road to success, and to identify oneself from the wrongs and noble deeds.

I wish to extend my gratitude with the insightful benedictions to my teacher and research supervisor, **Dr. Sajid Bashir**(Head department of management sciences , CUST) whose insightful comments, guidance and encouragement helped me in quite a significant manner and for suggestions and positive criticism that made me strong enough to give my dissertation in this acceptable form. I extend my deepest gratitude to my mother, Aunt Fakhira Yasmeen and RamshaZakariya for their continuous support, kind comments andmorale boosting attitude moreover the prayers and motivation of my maternal grandmothermade me to complete this landmark. I would very much want to acknowledge and express special thanks to **Dr. Raza Naqvi** who has been instrumental to my academic career.

I also greatly thank Dean and Faculty members of Faculty of Social Sciences of CUST, for their cooperation and support.

I would love to express my sincere thanks to my class fellow Ms. AnumMuneer for her help and supportand especially to my sisters for her help and support.

I would like to thank my mother for her special prayers as well as my father Zaheer ud din Babar who helped me a lot in making this project possible.

Ayesha Babar

Abstract

This research investigates the link between value incongruence and employee's negative attitudes. Value incongruence established as an antecedent of employee's negative attitudes at workplace i.e. organization disidentification, job disengagement, intention to quit. To complement this mechanism we propose the workplace loneliness on conservation of resource theory which expresses that incongruent environment develop feelings of loneliness in employee. Consequently, individual manifests negative attitudes i.e. organization disidentification, job disengagement, intention to quit. Results from time lag study of 247 employees from multiple sectors reveal that value incongruence is positively associated with organization disidentification, job disengagement, and intention to quit. We focus on the person-environment misfit in explaining the value incongruence impact on employee. It predicts value incongruence demand extra job effort and dynamic set of strategies and also misfit is associated with developing feelings of workplace loneliness in employee. We also examine the moderating role of facades of conformity which evidences significant relationship. The relationship of value incongruence and workplace loneliness becomes weaker in presence of facades of conformity and becomes stronger in absence of facades of conformity. Mechanism of workplace loneliness between the relationship of value incongruence and employees negative attitudes i.e. job disengagement, intention to quit were also supported by results. The implications, limitations and future directions are discussed.

Key words: Value incongruence, Workplace loneliness, Job disengagement, Organization disidentification, Intention to quit, Facades of conformity.

Contents

A	utho	r's Declaration	iv
P	lagia	rism Undertaking	v
A	ckno	wledgements	vi
A	bstra	nct	vii
Li	st of	Figures	xi
Li	st of	Tables	xii
1	Inti	roduction	1
	1.1	Background of the Study	1
	1.2	Gap Analysis	5
	1.3	Problem Statement	7
	1.4	Research Question	8
	1.5	Research Objectives	8
	1.6	Significance of the Study	8
	1.7	Supporting Theory	11
		1.7.1 Conservation of Resource Theory	11
2	Lite	erature Review	13
	2.1	Value Incongruence and Organization Dis-identification	13
	2.2	Value Incongruence and Job Disengagement	16
	2.3	Value Incongruence and Intention to Quit	18
	2.4	Workplace Loneliness mediates the relationship between value incongruence and organization disidentification	20
	2.5	Workplace Loneliness mediates the relationship between Value Incongruence and Job Disengagement	22
	2.6	Workplace Loneliness mediates the relationship between Value Incongruence and Intention to Quit	24
	2.7	Facades of Conformity moderate the relationship between Value Incongruence and Workplace Loneliness	25
	2.8	Research Model	27

	2.9	Research Hypotheses	27
3	Res	earch Methodology 2	9
	3.1	Research Design	29
	3.2	Type of Study	30
	3.3		30
	3.4	Time Horizon	30
	3.5		31
	3.6		31
			31
			32
	3.7		33
		•	34
		o de la companya de	35
			35
			36
		<u> </u>	37
			38
	3.8		38
	0.0		39
			10
		<u> </u>	10
			11
		•	11
			11
			12
			12
			13
	3.9		14
	D		
4	4.1		1 5 15
	4.1	1	16
		·	
	4.3	v v	18
		v	51
		4.3.2 Moderation Analysis:	55
5		cussion, Conclusion, Practical and Theoretical Implication,	
	Res		8
	5.1		58
		V 1	60
		<i>3</i> 1	31
		V 1	32
		5.1.4 Hypothesis H4:	3
		5.1.5 Hypothesis H5:	j 4

5.2 5.3	5.1.6 Hypothesis H6:	67 69
	5.3.1 Theoretical implications:	70 71
Bibliog	graphy	7 5
Appen	ıdix	89

List of Figures

2.1	outcomes of Person-organisation Misfit; examining the mechanism
	through workplace loneliness and the conditional effects of facades
	of conformity
4.1	Moderation Graph

List of Tables

3.1	Frequency by Age
3.2	Frequency by Gender
3.3	Frequency by Education
3.4	Frequency by organization tenure
3.5	Frequency by job tenure
3.6	Frequency by organization size
3.7	Instruments
3.8	Scale reliabilities
4.1	Descriptive Statistics
4.2	Correlation analysis
4.3	Regression Analysis Results for intention to quit, job disengagement
	and organization disidentification
4.4	Mediation analysis
4.5	Mediation analysis
4.6	Mediation analysis
4.7	Moderation analysis
4.8	Summary of Accepted and Rejected Hypotheses

Chapter 1

Introduction

1.1 Background of the Study

Values are general beliefs and guidelines which provide the direction to an individual for decision making and to take action. These are "shared" and "acceptable" norms and beliefs on which consensus has been developed within an organization while at individual level, values are accepted, desirable behavior (Edwards& Cable, 2009). Organizational value system is based on common values of organization and its workers. It is also an imperative mechanism for an organization that indicates the allocation of resources and controls the behavior of employees while personal values of employees are 'fundamental and relatively enduring' (Schuh, Van Quaquebeke, Keck, Gritz, De Cremer, & Xin, 2016; Edwards & Cable, 2009; Chatman, 1991). When the values of organization become aligned with the employee's personal values, is known as value congruence.

Kristof (1996) and Chatman (1989) have found the value congruence as similarity between values held by individuals and organization. Value congruence is a kind of motivational aspect for the employees, due to which employee needs less intervention from external organizational environment to motivate himself to fully exert his skills and abilities on job (Ren & Hamann, 2015). Value congruence increases the employee's trust and attraction for organization and also has positive impact

on employee's work attitude (Deng et al., 2016 and Schuh et al., 2016; Edward& Cable, 2009).

On the other hand, whenever an employee feels difference in his personal values as compared to organizational values, it will defined as 'value incongruence', which is opposed to value congruence (Bao, Vedina, Moodie, & Dolan, 2013). Scholars have scrutinized that from the employee's perspective, concept of misfit is always associated with negative outcomes (Vogel, Rodell, & Lynch, 2016). Value incongruence continues to be a challenge for diversity climate due to incompatibility or discomfort in organization (Follmer, Talbot, Kristof-Brown, Astrove, & Billsberry, 2018). Value incongruence between employees and organization can be described as person-environment (P-E)misfit and had been found as negative work condition that is harmful for employee performance (Deng, Wu, Leung, & Guan, 2016; Vogel, Rodell, & Lynch, 2016; Schneider, 1987).

Person-environment misfit had been complicated area of organizational research from past 100 years and still too there is room to develop an understanding regarding antecedent of work related outcomes of misfit (Arthur, Bell, Villado, &Doverspike, 2006; Vogel, Rodell, & Lynch 2016; Tong, Wang, & Peng, 2015). Because the scholars have explored in recent studies that most of the employees up to some extent consider themselves misfit in organizational environment (Hyln, Kjellin, PeltoPiri, &Warg, 2017; Wheeler, Gallagher, Brouer, &Sablynski, 2007; Kristof-Brown &Guay, 2011). Literature found the negative consequences of value incongruenceor person-organization misfit for employees in form of increase inemployee's turnover, lower job satisfaction, lack in employee's task proficiency and conflict &burnout (Deng, Wu, Leung & Guan, 2016; Bao, Vedina, Moodie, & Dolan, 2013; Dolan, 2011; Rich et al., 2010; Edwards & Cable, 2009; Kristof Brown et al., 2005).

Value incongruence has defined and also referred by Krist of (1996) as 'misfit' in between employee's personal values and his organizational values. In quantitative terms, it refers to "having a greater or lesser amount of an element relative to others in the organization or the ideal amount or degree of some attribute" (Cooper-Thomas & Wright, 2013, p. 22). Due to have misfit in person's own and

the organizational values, employee suppresses his her own values in comparison to organizational value system and prefers even engages himself in unrelated activities (Deng et al., 2016). This is because at the personal level, values are the basis for privately held norms that control expressions of the 'self' through opinions, attitudes, and behaviors (Naus&Iterson, 2007). And at organizational level values manage the organization, embed in organizational working criteria and are shown through rituals and practices of organization (Naus&Iterson, 2007; Chatman, 1989). So, whenever organizational and personal values are discrepant, most often organizational values will remain dominant over employee's values and will be given priority because of "a system of shared values" (O'Reilly & Chatman 1996, p. 166). Correspondingly, such misfit can be stressful, uncomfortable for employee and associated with negative working attitudes and behaviors of employees (Vogel, Rodell, & Lynch, 2016).

With compliance of literature we delineated that work-life of "misfits" related to values is the most negligible area of research (Follmer et al., 2018; Deng et al., 2016; Kristof-Brown &Guay, 2011). Dissimilar value system is even more harmful than employee's negative attitude towards organization (Deng et al., 2016). And such adverse effects of incongruent organizational values on employees have attracted the practitioners and scholars attention alike (Schuh et al., 2016). Empirical evidences from previous research indicates that value incongruence negatively effect on employee's attitude and behavior. Therefore, it is more appealing area to study for modern researchers (Bao et al., 2013). But to discover that which type of negative attitude emerges due to value incongruence is still not explored properly.

On the basis of literature, we have delineated and it is also the main goal of our study that whenever employee faces incongruent values at workplace, negative working attitudes and behavior develops in him accordingly such as, organizational disidentification, job disengagement and intention to quit. Organization disidentification is considered as root cause of employee's negative attitude which is based on individual's self-concept. When organizational value system differs from employee's personal values, it stimulates a person to disidentify himself from

organization. In fact, disidentification is a state of defining oneself opposed from the organization due to have some distinctive attributes and principles (Elsbach, 1999; Kreiner& Ashforth, 2004). Literature also defines, if employee is satisfy and feels committed with organization, he tends to identify himself with the organization by showing relatedness. In contrast, whenever he feels less attachment with organization due to misfits in that environment, he exhibits organizational disidentification (Ashforth&Mael, 1989; Pratt, 1998; Zagenczyk, Gibney, Few, & Scott, 2011; Ning&Zhaoyi, 2017). There is plethora of research on organizational disidentification such as employee's psychological contract breach (Rani, Arain, Kumar, & Shaikh, 2018), employee fearful avoidant attachment (Chiaburu, Cho, &Thundiyil, 2017) it has even negative impact which an organization possesses. Organizational disidentification is the prevalent area in organizational research and also there is critical gap in literature (Chiaburu, Cho, &Thundiyil, 2017; Ning, &Zhaoyi,2017). Moreover, in this research it is tried to bridge through value incongruence.

Value incongruence also has a significant impact on job disengagement, a negative attitude of an employee towards his work (Maslach, Schaufeli,& Leiter, 2001). In case of value incongruence, employee perceives himself like an actor on job (Kahn, 1990, 1992). In reality, employee has feeling of lost something which is important and valuable to him and fundamental need which is not quite fulfilled (Edwards & Shipp, 2007). Thus, employee starts distancing himself from his job, work content and work object (Demerouti, Mostert, & Bakker, 2010). Recent research has also explored that value congruence increases the job engagement (Rich et al., 2010). So, on basis of literature we say when employee has value incongruence he will be disengaged from job.

Intention to quit is also one of the major consequence of value incongruence (Deng et al. &Schuh et al., 2016; Edwards& Cable, 2009; Vogel, Rodell, & Lynch, 2016). If organizational values match with employee's, the employee becomes more committed to organization and less likely to leave that organization (Kristof-Brown et al.,2005; Verquer et al.,2003). In contrast, when employee grounds in misfit environment or he has to compromise or suppress his fundamental values, he intends to quit that organization.

In this study, the main focus is on the mediation 'workplace loneliness' demonstrated as stressor in the organization. Whenever, employee feels discrepancy in his own and organizational values, resultantly feeling of loneliness develops in himself. Due to lack of courage and insecurity of getting another job, he suppresses his core values and try to adjust by adopting organizational values. So, he feels he is alone who have to conform organizational values by suppression core values and in himself feels alone at workplace. Therefore, he tends to show negative attitudes like organization dis-identification, job disengagement and intention to quit. Workplace loneliness is about how people feel themselves at workplace and most importantly, how they respond and react behaviorally or attitudinally toward others (Cacioppo&Hawkley, 2009; Jones, 1982; Jones &Hobb, 2003). Therefore, in present research three most important but still un investigated attitudes are selected that are often supported by literature. Indeed, it is concluded that negativity in employee's attitudes develops due to value incongruence and also due to mediating role of workplace loneliness. Current research exemplifies the facades of conformity as contextual variable between value incongruence and work place loneliness.

1.2 Gap Analysis

The consequences of person-environment misfit have already well studied (Arthur et al., 2006; Kristof-Brown et al., 2005; Follmer, Talbot, Kristof-Brown, Astrove, &Billsberry, 2018). But according to the views of modern researchers, there is still gap in literature, as the past relationships with value incongruence are most often weak and require further study (Follmer et al., 2018; Kristof-Brown & Guay, 2011: 38-39, Vogel, Rodell, & Lynch, 2016). Recent studies also emphasize the misfit impact on employee's negative attitudes (Follmer et al., 2018; Bermiss& McDonald, 2018; Maynard&Parfyonova, 2013; Tong, Wang, & Peng, 2015; Greguras& Diefendorff, 2009). Therefore, in this study, organization disidentification, job disengagement and intention to quit has been selected as most obvious negative consequences which explain the detrimental effects of value incongruence on

employee. In turn, negativity emerges in the employee's attitude and behavioral development (Deng et al., 2016; Hewlin, Dumas, & Burnett, 2017; Spanjol, Tam, & Tam, 2015). In this research, mechanism of workplace loneliness has been used that has not studied before with value incongruence and employee's negative attitudes. This study used mediation of workplace loneliness because Wright(2007) has revealed that value incongruence has positive association with workplace loneliness and there is gap to explore how feeling of workplace loneliness brings change in employee attitudes and behavior. We want to explore through this research that how an employee's incongruent core beliefs trigger his feelings. Feelings of loneliness not only demonstrate that how lonelier people feel about themselves but also manifest the negative behavioral impact of such employees towards others (Cacioppo&Hawkley, 2009; Jones, 1982; Jones & Hebb, 2003; Heinrich &Gullone, 2006). We conclude the workplace loneliness as the most negative consequence of value incongruence which rise negative attitudes in employee.

As per COR theory, stress is a root cause of individual's resource depletion. While in stressful environment, individual try to prevent his physical, psychological and social resource loss. Therefore, with compliance of COR theory this research manifests that to avoid rapidly psychological resource loss due to value incongruence in organization, employee tries to interact with other (co-workers and supervisors) at workplace to get social interaction and thus tries to build more social resources as the replacement of psychological resources. But the lack of desired response from others increase deprivation of belongingness in employee which ultimately develop the more feelings of workplace loneliness in him.

In this research, it has been examined that facades of conformity moderates the relationship between value incongruence and workplace loneliness such that the relationship of value incongruence and workplace loneliness becomes weaker in presence of facades of conformity and becomes stronger in absence of facades of conformity. Hewlin (2009) and Stormer and Devine (2008) identifies that there are limited empirical studies have been found in literature on employee's pretense and value suppression. So, this is novel contextual variable which should study. Facades of conformity moderates the relationship between value incongruence and

workplace loneliness by weakening the relationship. In present research, it has been scrutinized that whenever employee considers himself suppressed due to dominating and shared value system of the organization, he might choose to engage in an interplay of self-presentation and conformity to gain acceptance at workplace and surely it is beneficial for both ends, on the employee's well-being and organizational effectiveness (Hewlin, 2009; 2017). Employee does it because he want to prevent himself from resource loss.

There is gap for these variables in the context of Pakistan because the relationship between value incongruence and employee's negative attitudes with the mediating role of workplace loneliness has not been studied before. This relationship will be useful to understand the consequences of value incongruence in the Pakistan where society is constrained (Werfhorst & Hofstede, 2007) and people have to conform the power distance culture due to job insecurity. Recently, no study has done on the impact of employee's negative attitudes in Pakistani context, so it would contribute significantly towards the literature as well as towards the research study in Pakistan for organizations.

1.3 Problem Statement

Organization and managers desire optimum output of employee's performance. In this regard, research scholars found various factors which exemplifies the origin of rising negative employee's attitudes in term of lack in employee's engagement as well development of organization disidentification and intention to quit. However, we have explored the value incongruence as an antecedent. In the recent decades, there is a limited study of value incongruence and even there is no study along the mediating role of workplace loneliness. Some of the studies examined the value congruence and its impact on employee's attitudes i.e. organization commitment, job satisfaction and human relations. But to make diversity workforce in organization for innovation, managers hire employees from different cultural background which most of time face incongruent values. So, there is need of hour for the comprehensive framework which expresses the value incongruence and its effect

on employee's negative attitudes i.e. organization disidentification, job disengagement and intention to quit. Also, the main problem in Person-Organization (P-O) misfit domain is that underlying mediated and moderated mechanism through which value incongruence affect employee's negative attitudes is largely ignored

1.4 Research Question

From the problem statement, we will analyze some research questions. The present research will indicate the answers of some research questions, brief summary of the questions are as follows;

- 1. Does the relationship exist between value incongruence and employee's negative attitude such as job disengagement, organization disidentification and intention to quit?
- 2. Does workplace loneliness mediates the relationship between value incongruence and employee's negative attitude such as job disengagement, organization disidentification and intention to quit?
- 3. Does facades of conformity have moderating effect on the relationship of value incongruence to workplace loneliness?

1.5 Research Objectives

The overall objective of this study is to develop and test anticipated model to find out the relationship between value incongruence and employee's negative attitude such as job disengagement, organization disidentification and intention to quit. Additionally, workplace loneliness is covering the model as mediating variable and facades of conformity is added as the possible moderator for the relationship of the variables mentioned in the research model. All the variables interrelate with each other to deliver the desire results. And the main aim is to elucidate the

new dimension of employee's value incongruence in organization which causes the negative attitude.

The specific objectives of the study are stated below:

- 1. To explore the relationship between value incongruence and employee's negative attitude such as job disengagement, organization disidentification and intention to quit.
- 2. To explore the relationship between value incongruence and employee's negative attitude such as job disengagement, organization disidentification and intention to quit through mechanism of workplace loneliness.
- 3. To examine the moderating effect of facades of conformity on the relationship of value incongruence and workplace loneliness (IV TO MED).

1.6 Significance of the Study

This dissertation contributes to the literature in several ways. First, it offers a new theoretical framework to understand the effects of value incongruence on employee's negative attitudes. Research on misfits is important because of its potential negative impact on employee's well-being and performance. This study is contributing by defining some important negative attitude of employees due to value incongruence. As past study has already elucidated that employees are most likely attracted towards those organizations which share similar characteristics with them (Edwards & Cable, 2009). Drawing upon conservation of resource theory, current research provides new knowledge on this front by suggesting that value incongruence causes not only negative attitudes, but also the feelings of workplace loneliness develop in employees.

Second, by establishing the mediation effect of workplace loneliness on the association between value incongruence and negative employee's attitudesi.e. job disengagement, organization disidentification and intention to quit, this study is contributing to the literature about how value incongruence shapes employee's

performance (Arthur et al., 2006; Kristof-Brown &Guay, 2011). Through novel mechanism of workplace loneliness my results will show the impact of value incongruence to negative work attitudes i.e. job disengagement, organization disidentification and intention to quit.

Finally, by examining the moderating effect of facades of conformity, this study manifests its impact on the value incongruence to workplace loneliness relationship. It is entirely new moderating effect on workplace loneliness mechanism which predicts that if an employee has to face value incongruence, feelings of workplace loneliness will develop in him. Though, an employee who has incongruent values in comparison to organization, will feel himself alone. In fact, having desire to retain personal values as well as contending will to fit in environment may pressurize the member to engage in unauthentic behavior whereby he pretends to embrace the values of the organization (Hewlin, Dumas, & Burnett, 2017). The suppression of one's own values and pretend to embrace organizational values, termed as "creating facades of conformity (Hewlin, 2003). There are myriads of pernicious emotional, cognitive, attitudinal, and behavioral outcomes that have been found as a result of being lonelier (Cacioppo& Patrick, 2008; Hawkley& Cacioppo, 2010; Heinrich & Gullone, 2006; Masi, Chen, Hawkley, & Cacioppo, 2011) such as organization disidentification, job disengagement and intention to quit. Moreover, through past literature it is plausible to assume that due to high facades of conformity, employee will not move towards negative attitudes because pretending to adopt organizational values requires conformation to the organizational values which decrease the chances of emerging negative attitudes in employees. To survive in organization employee creates facades of conformity (Hewlin, 2003) and try to be an actor in organization for his personal some other gain such as good performance appraisal report, bonuses and promotions etc. Employee creates facades of conformity to enhance his legitimacy and social standing in the organization (Bolino, Kacmar, Turnley, &Gilstrap, 2008; Hewlin, 2009; Stormer Devine, 2008). Lopez & Rice (2006) and Ryan, LaGuardia, & Rawsthorne (2005) identified that through creating facades of conformity employees also lowers their level of stress. Therefore, if employee can increase his resources through false representation, he will

definitely less stressful and feeling of workplace loneliness will also not much triggers him to show job disengagement. So, it seems plausible to define that whenever employee has incongruent values with the organizational values. By pretending to embrace organizational values, employee feel less stressful and also it enhances the employee's well-being at work (Ryan, LaGuardia, &Rawsthorne, 2005).

1.7 Supporting Theory

The underpinning theory in my research thesis is conservation of resource theory that is supporting all the variables of my research and linking those variables directly and indirectly to each other.

1.7.1 Conservation of Resource Theory

Hobfoll (1989) formulated "Conservation of Resources" theory as a way of applying basic stress concepts to burnout. The basic tenet of COR theory that people are motivated to acquire or build, retain, protect and foster the acquisition of those things which they value, is known also as resources (Hobfoll, 1988). The degree of valuing the resources varies among individuals and is tangled to their personal experiences and situations. The things that threaten the people is actual and potential loss of those valued resources which is basis of stress occurring. Examples of resources comprise mastery (Pearlin & Schooler, 1978), self-esteem (Rosenberg, 1965), learned resourcefulness (Rosenbaum & Smira, 1986), socioeconomic status (Worden & Sobel, 1978), and employment (Parry, 1986). COR acknowledges that environmental circumstances specifically, those that threaten or deplete the resources are objectively stressful. To respond the stress, people tries to minimize the losses primarily and secondly do effort for maximize gain, with the loss aspect of equation disproportionately dominant. Accord to Hobfoll (1989), resource loss is more salient than resource gain. Sometimes, people invest some other resources to have enrichment in resources.

With compliance of conservation of resource theory, present study shows that COR theory (Hobfoll, 1989) is a useful lens for exploring the negative attitude of employees. Hobfoll (1989) demonstrates that human seek for pleasure and success. In this study, it has identified that whenever an employee has to suppress his values, he will have negative feelings in himself such as workplace loneliness which is a reason of stress because he is unable to switch his enduring values. Some resources are essential for survival and are inherently reinforcing across humans (Hobfoll, 1989) and it is noted that personal values for someone arecore, stable resource such as those linked to one's identity and rooted in one's upbringing, socioeconomic status, and cultural background (Lachman, 1988; Rokeach, 1973). Therefore, suppression of core values arouse feeling of workplace loneliness in employee that provokes interpersonal issues with co-workers, make employee misfit in environment, which is stressor and origin of social and psychological resource depletion (Alexander & Hegarty, 2000; White et al., 2006). Thus, whenever depletion of resources increases dis proportionately to build or acquisition of resources, this situation emotionally exhausts the employee and he becomes stressful and shows negative attitudes towards his job in form of job disengagement, in his cognition in form of having intention to leave the organization and towards organization in form of organization disidentification.

In current research, we have used facades of conformity as another resource investment option for employee to enrich his resources. Align to COR theory whenever employee feels depletion of resources due to value incongruence, he starts pretending to conform the organizational values and develop more social connections to enhance his social resources, as well as conforming to the organizational values will also have a gain for employee in monetary term such as bonus, salary etc. So whenever his psychological resource starts depleting, employee will start investing in physical and social resources. Thus, he saves himself from being lonelier. Ultimately, he saves himself from resource loss.

Chapter 2

Literature Review

2.1 Value Incongruence and Organization Disidentification

Values are independent, desirable, righteous and personal for every employee and mostly measured through perceptions, which is difficult to evaluate (Kristof, 1996; Suar&Khuntia, 2010). Values are too central for an individual's personality that conducts his emotional and cognitive structure (Pitts & Woodside, 1991), and influences every facet of human behavior (Rokeach, 1973, p. 24). And when an employee found congruity in personal and organizational values, he starts owing and sharing the organizational values effortlessly. Thus, a kind of affiliation generates in himself regarding organization. For example, schools are considered as educational institutes less than a profit earning way, but when a teacher has been fostered by institute to increase in number of students regardless polish their learning abilities, teachers have to face value incongruence and institute might would promote those teachers who have good management skills as compare to the having best teaching method. Thus, actual teachers might would start distancing themselves from school and ultimately start disidentifying who believe on treating child as parent. Organizational researchers acknowledge that "when members are not free to leave an organization whose actions are inconsistent with their core values, beliefs, and priorities, they feel compelled to psychologically distance

themselves from the organization (i.e., 'I'm a member in name only')" (Whetten, 2007, p.259).

Literature has demonstrated that for an employee his/her emotions play central value to define the identification and dis-identification with the employing organization (Weiss, Suckow, &Cropanzano, 1999). As the previous research has clarified and suggested on social identification that perceived social group or organization identification enhances a person's self-esteem, self-distinctiveness, and self-continuity (Hogg and Abrams, 1988; Dutton et al., 1994). And when there is difference in value system as compare to the personal value of employee, he has signal of organization unattractiveness (Deng et al., 2016) which contributes more in develop disidentification cognitions which further plays a part in making negative attitude of employee in term of organization disidentification. On other hand, it is also possible that due to value difference such organization will not acceptable by the rest of society. So, the employee starts disidentifying himself with organization to gain acceptance socially (Elsbach& Bhattacharya, 2001).

"Disidentification is demonstrated as a degree to which a person defines him/her-self not having the same attributes and principles that he/she believes define an organization (Elsbach & Bhattacharya, 2001). Organization disidentification is not the opposite of organization identification but the disidentification is a particularly separate variable (Ashforth, 2001; DiSanza & Bullis, 1999; Dukerich, Kramer, & McLean Parks, 1998; Pratt, 2000). It is explicitly demonstrated as 'disconnecting aspect from oneself', just as having the deep feelings of confliction of person with his organization. Perceiving values confliction is the root cause of organizational disidentification(Kreiner & Ashforth, 2004). Researchers have identified that when employee face value incongruence with organization because of having the values misfits and also for facing challenges to cope with that misfit environment, they start disidentifying themselves from organization (Kristof, 1996; Kristof-Brown, Zimmerman, Johnson, 2005; Verquer, Beehr, & Wagner, 2003). As value congruence shapes the attitude of human (Edward & cable, 2009), we delineated incongruent organizational values rise negative attitudes which in turn

foster the employee to disidentify the organization. Disidentification is consequence of employee's threat of loss for his "self" (Bentein, Guerrero, Jourdain, &Chnevert, 2017). He wants to have positive social identity so, he refuses to opt for some of its organizational values which are considerably incongruent for him and due to which he consider himself as having the "loss of self-identity". So, to save himself from losing personal identity he or she start disidentifying the organization (Kreiner & Ashforth, 2004).

We argue that conservation of resource theory (Hobfoll, 1989; 1998; Hobfoll&Shirom, 2001) is a comprehensive theoretical framework which explains the psychological process underlying negative attitudes of employees such as organization disidentification. We took organizational disidentification as the stressful response of employees. When an individual scrutinizes depletion of his cognitive and emotional resources (psychological resources), he starts disidentifying the organization because (Hobfoll, 1989) formulated that stressful (misfit) environment rapidly reduce the psychological resources of individual. And resource gain is less than depletion of resources make individual emotionally exhaust. Consequently, he shows organization disidentification.

So, we accumulated that employee has to suppress his own values as it is also a requirement of organization. Aside from, employee need to suppress his personal values, he also have to face the arising challenge in that unattractive environment (Deng et al., 2016). Therefore, these environmental challenges plays a big role in threatening or actual depletion of employee emotional and cognitive resources (Hobfoll, 1989). Consequently, employee shows disidentification to cope with personal values. According to Hobfoll (1989) resources are important more than their tangible worth for an individual. Thus, resources loss effects on individual's sense of worth. Because losing resources is such an aversive psychological state that individual start disidntifying the organization because of value incongruence.

H1:value incongruence has positive and significant impact on organization disidentification

2.2 Value Incongruence and Job Disengagement

Now a days value incongruence has been a controversial subject in business environment (Moore, 2010; Sthapit, 2010). Fit in organizational values is significant area of research and is overwhelmingly focused by scholars (Kristof-Brown & Guay, 2011).

Some new comers continuously face incongruent organizational values, resultantly they have to pass all his tenure in organization experiencing mismatched and misfit (Moore, 2010; Vogel, Rodell, & Lynch, 2016). And thus, this situation takes the employee towards stressful condition which makes an employee attitude negative. According to Vogel et al. (2016), it is the need of hour to specifically and attentively do research on value incongruence because of its detrimental effects on employee's performance in organization. Therefore, we have explored significantly negative attitudes of employees such as job disengagement which most often employee exhibits due to value incongruence. We have argued and it is supported from literature that value incongruence plays an important role in employee job disengagement. "Job Disengagement refers to distancing oneself from one's work in general, work object, and work content" (Demerouti, Mostert, & Bakker, 2010, p. 210). Literature has manifested that employee disengaged from his/her job when he found workplace values misfit in his organization. Employee wastes his time and energy on alignment the personal values with organizational, and he tends to believe that his actual work lacks importance and value (Kahn, 1990, 1992).

Misalignment of core and important values can leads to create a sense of unfulfilling for employee at job (Edwards & Shipp, 2007; Rich, LePine, & Crawford, 2010). For example, employee feels lack of self-fulfilling if he believes on honesty and hard work, and inhis organizational value system, it is okay to move with shortcuts but task-completion on time is mandatory. So, such discrepant values will stress out the employees. Consequently, employee disengaged from his job (Edwards & Cable, 2009; Kristof-Brown, Zimmerman, & Johnson, 2005; Rich et al., 2010; Schneider, 1987). So, it is considered that due to job disengagement employee feels himself detached from work, and finally reduction in personal accomplishment

resulted in less effectivity in fulfilling one's job responsibilities (Maslach, Jackson, &leiter, 1996).

Depersonalization is also characterized as disengagement which manifests employee withdrawal from his job (Cherniss, 1980). By facing the personal core values confliction with organization, employee conceive himself less motivated to manage the work related difficulties and exhaust from his own job (Simbula&Guglielmi, 2010) resultantly, disengaged. The underlying reasoning is that the fit between organization and personal values satisfies their psychological needs(Baumeister& Leary, 1995; Edwards & Shipp, 2007; Kahn, 1990). When an employee satisfies with his or her job, he or she will fully exert his knowledge, skills and abilities and ultimately become engaged on his job. On the other hand when and employee is psychologically distress, he or she will dissatisfy and tend to have high job disengagement.

Previous research also support this assertion i.e. Job demand-resources (JD-R) model (Demerouti, Bakker, Nachreiner, &Schaufeli, 2001), demand-control model (Karasek, 1979) and effort-reward imbalance model (Siegrist, 1996). Thus, on prior research based we predict that similar pattern between value incongruence and job disengagement

Therefore, we examine that Conservation of resource theory (Hobfoll, 1989) well explores the relationship of value incongruence which is a basic reason of employee job disengagement. As we have already denoted above in literature that personal values are very important for the employees and these values is a resource for his/her when aligned with the organizational values (Kristof, 1996; 2005). Whenever an employee survives by facing value incongruence in misfit organizational environment, the personal resources of employee's such as psychological resources start depleting and employee tries to save his resources while investing more resources in pursuing the alignment of organizational values which are contrary to personal values. Individual also invest more resources into coping personal values with organizational because he/she seeks a world which provide him the pleasure and satisfaction (Hobfoll, 1989). Value congruence is premise of job satisfaction (Schneider, Kristof-Brown, Goldstein, & Smith, 1997). People also behave in a way

to shape their environment satisfactory for them (Grant & Ashford, 2008; Parker, Bindl, & Strauss, 2010; Hobfoll, 1989) where they feel comfortable. Therefore, individual tries his best in matching the personal values with organizational, but misbalancing ratio of less resources with high job demand suppresses the personal values of employee as well as rise the challenge of doing job at misfit environment, which prompt psychologically stress for employee. As Hobfoll (1989) defined that a lack of resource gain is aversive for individual. Consequently, this stress for individual resulted in job disengagement. Moreover, we hypothesized that value incongruence has the positive impact on employee job disengagement.

H2:value incongruence has positive and significant impact on job disengagement.

2.3 Value Incongruence and Intention to Quit

We have also hypothesized in our research that value incongruence enhances the employee's intention to quit. Although past researchers have also analyzed that value incongruence leads to high employee intention to quit (Dolan, 2011; Bao et al., 2013; Kristof-Brown et al., 2005; Verquer et al., 2003) and value congruence is inversely related to turnover intentions (Scroggins, 2007; Amos &Weathington, 2008; Cennamo& Gardner, 2008). Perhaps, no other construct studied in organizational literature too thoroughly that would draw same conclusion each time and offer the same advice every time (Wheeler, Coleman Gallagher, Brouer, &Sablynski, 2007). Because misfits are likely to leave their organizations in search of a work environment in which they might better fit (Deng et al., 2016). As past literature signified that workplace misfit perception in organization impact on high turnover intentions (Cable & Judge, 1996; Lauver& Kristof Brown, 2001; Cable &DeRue, 2002).

Intentions are the most immediate determinants of actual behavior we still do not know what actually determines such intentions (Igbaria&Greenhaus, 1992; Firth, Mellor, Moore, &Loquet, 2004). We have used the construct of intention to quit which are better predictors of actual turnover. Intention to quit characterizes as

"an attitudinal orientation or a cognitive manifestation of the behavioral decision to quit" (Elangovan, 2001, p.159).

Whenever an employee considers himself misfit in the organization, his or her intentions to quitting job is always high despite of what he is gaining in form of incentives (Cable&DeRue, 2002). As it has been mentioned that values are the core beliefs of an employee and compromising on them by conforming organizational values is a challenge for employee. Under this situation, it is most probably happens that high intentions to quit the organization develops in employee.

Mostly, in organization at one platform diverse kind of people have different core values. But it happens that all they have some similar values which matches organizational value system and provide them ease in survival. But, for an employee who has wholly distinguished core values compare to all other at workplace and organization itself, it is difficult to align his personal values (Fulford et al., 2006). Therefore, we have analyzed that value incongruence contribute in high intention to quitting for employees.

For example, Bill gates is workaholic, he developed the organizational culture in which promotions and incentives are for those people who do work hard and would like to stay after off time as well co-operate with other employees after completion one's own task. So, only those people will afford to have job in Microsoft who are workaholic, other than beyond the best reputation of Microsoft it is difficult to stay for those employee in that environment who are creative and have high intellectual level but moody.

Kristof-Brown et al. (2005) and Verquer et al. (2003) has recognized that due to value incongruence employee found lack of satisfaction in himself and ultimately, intention to quitting the job develop in him. Although (Moore, 2002) explored the two major reason of having intention to quitting or leaving the organization are job stressor and lack of satisfaction. Moreover, we have revealed in this research value incongruence as the job stressor as well it increases the dissatisfaction in employees.

We have asserted theory of 'conservation of resource' which exemplifies that resources are scarce, individual does extra effort to align the personal values with

value system or invest more resources for align the personal values with organizational to survive and to save himself from loss of resources (stress). So, according to the conservation of resource theory we analyzed that individual has intention to quit the job to save his resources and he wants to switch the work role to diminish the impact of stress due to mismatch values of workplace. Rapid depletion of one's resources as compare to production makes him stressful, resultantly employee tries his best to save the remaining resources. So, conservation of resource theory explains that quitting a job would conserve the resources being lost from the stress of that role. Moreover, value incongruence at workplace enforces the employees to change their environment to save resources.

H3: value incongruence has positive and significant impact on intention to quit

2.4 Workplace Loneliness mediates the relationship between value incongruence and organization disidentification

In our research, we have hypothesized that value incongruence has effect on organizational disidentification. And whenever, individual feels workplace loneliness due to value incongruence, it enhances his organizational disidentification.

Loneliness refers to the meaning of isolation, aloneness, solitude or reflects as breakdown of social interaction as well poor quality interpersonal relationship (Wright, 2007). According to the Killeen (1998: 763) being in loneliness sometimes "one moment you are feeling alone but comfortable; the next minute you feel like you are the only person in the world". So, it shows description of loneliness differently in form of cognitive, attitudinal and in behavioral study.

Workplace loneliness would might occur for an individual due to some workplace characteristics, for example value incongruence which leads to the human towards emotional isolation and the individual socially consider himself alone. Workplace loneliness has been delineated as "employees' subjective affective evaluations of,

and feelings about, whether their affiliation needs are being met by the people they work with and the organizations they work for" (Ozcelik & Barsade, 2018, p.55).

Feelings of workplace loneliness would be denoted as employee's inability to motivate for belonging and having interaction at workplace and with his organization. Affiliation is a key module of social interactions (Hess, 2006; Mehrabian & Ksionzky, 1974). So, whenever employees will not interact with others on workplace because of incongruent values and having different attribution which is dissimilar from coworkers and organization, will not find any affiliation or sense of emotional attachment with the people as well with the environment where he is working. Moreover, employee obviously will disidentify himself from organization. Literature explains that personal characteristics (such as individual's personality, perceptions, values, motives, abilities) and situational factors both effects on shaping the attitudes and behavior of people (Lewin, 1951; Magnusson & Endler, 1977; Terborg, 1981). In an organization, values of all employees'most probably not enduring but still personal values construes with multiple norms and values. Therefore, it is complex context in which people spend time on yearly basis (chatman, 1989). On the other side, at individual level values are something which

man, 1989). On the other side, at individual level values are something which is belief of an individual and to be apart from his values sometimes create stress to that individual. So, in this research, we have delineated first time through this research that the stress of value incongruence develop feelings of workplace loneliness.

The feelings of being alone at work is very aversive and emotionally unpleasant (Rook, 1984; Ozcelik&Barsade, 2018). Therefore, when one feels that there is not someone in the organization alike him or her, only he having difference from others on basis of values, attribution, and beliefs. Hence, factor of emotionally deprivation develops in him. Subsequently, he tries to be independent and shows organization disidentification.

Conservation of resource theory also explores this relationship. According to conservation of resource theory people produce the resources in form of satisfactory and happy work environment. When employees find difference in his core personal

beliefs as compare to organizational values, it is difficult for the person to live in such misfit environment where he has entirely dissimilar values. And therefore, he has a sense of workplace loneliness.

For example, organization connects people from different culture at one platform where people share their traditions and values. On the other hand, organization itself also has systematic value system which is developed and according to the aggregation of those values at individual level. The individual in actual spends the most of time of its life in organization, therefore, a sense of belonging, and a sense of 'shared values' develop in him. But the people who have contradiction in values, they are unable to compromise because values are fundamental upbringing part of their lives. In such situation, employee bears the loss of his psychological resources by suppressing own core values and try to build more social resources to align his values with organizational values, but the lack of desired response develop feelings of deprivation in employee and he feels more workplace loneliness and when the depletion of resources increases than resources gain, stress occurs. Ultimately, such condition arise the negative attitude in employee and he shows organization disidentification.

H4: workplace loneliness mediates the relationship between value incongruence and organization

2.5 Workplace Loneliness mediates the relationship between Value Incongruence and Job Disengagement

We have explored that value incongruence influences on employee's negative attitudes and workplace loneliness mediates the relationship in this research we explore that Job disengagement occurs because people have innate need to form social relation (Murray, 1938; Schachter, 1959). As people spent mostly part of their time on job in a day. So, they want to be affiliated with the people at work

and workplace. They suffer when their expectations do not meet and they do not get what they expect in response (Baumeister Leary, 1995).

To best fit in work environment, it is mandatory and foremost part to have compatibility and well match in personal and organizational characteristics (Kristof Brown et al., 2005). Whereby, job is itself a demanding process. Demands of jobs can be defined as "things that need to be done". In all its aspects i.e. physical, psychological, social, or organizational, job requires sustained physical and psychological (i.e., cognitive or emotional) effort (Schaufeli& Bakker, 2004). Employees do not feel pressure of their job who find themselves affiliated and congruent with their job. Value incongruence dissatisfies the employee and enhances the feelings of workplace loneliness in him. As a consequence of misfit in organization, one may find himself alone at workplace. It happens due to inability of suppressing one's own values and coping the organizational value system.

As the organizational value system is based upon shared phenomena. Therefore, consensus of people has been developed on organizational values which are might be not enduring but the aggregation of all worker's values and norms as well past history. In misfit situation either individual should change his own values or try to cope with organizational values because most of employees have same values as organization itself. The feelings which will emerge in employees right after facing the value incongruence is workplace loneliness. He might having thinking that only he is the one who has to suppress his values at workplace or due to having dissimilarity in co-workers values, there is possibilities that one may feel uneasy and reluctant in making social connections. Lonelinessinfluences not only how lonelier people feel about themselves, but also how they feel about and behave toward others (Cacioppo&Hawkley, 2009; Jones, 1982; Jones & Hebb, 2003).

Job disengagement is the output or consequence of workplace loneliness. Job disengagement is an attitudinal and behavioral effect of workplace loneliness. Workplace loneliness and value incongruence raise the negative attitude in employee by grinding him with bunch of job pressure and he shows negative behavior conclusively such as job disengagement. It had been already and predominantly studied

that whenever employee's values will be incongruent with the organization's values, a lack of social connectedness at work associated with levels of loneliness accelerating.

Moreover, feelings of loneliness develops in employee, make him stressful. Consequently, he detaches emotionally or socially from that organization by psychologically withdrawing himself from that environment (wright, 2007). Job is also a part of misfit environment from which employee tries to withdraw himself. So, he takes his job as burden. According to Vandenbergheet al. (1999) workload for an employee consists of the quantitative daily demands of the work situation. To carry such an overload job in misfit work environment is stressor for employee. Consequently, he disengaged from his job. As the (Kahn, 1990) also defines disengagement as the process through which people withdraw and defend themselves physically, cognitively, or emotionally during their role performances.

H5: workplace loneliness mediates the relationship between value incongruence and job disengagement.

2.6 Workplace Loneliness mediates the relationship between Value Incongruence and Intention to Quit

As it had been scrutinized that value incongruence is a fundamental reason of workplace loneliness. Feelings of loneliness predict employee's withdrawal behaviors and negative attitudinal response (wright, 2007). Although past literature identifies, satisfaction of employee has direct link with the turnover intentions (Hom, Caranikas-Walker, Prussia & Griffeth, 1992).

And value incongruence dissatisfies the employee from his job as well he also conceive deprivation in social belongingness at workplace. So, it creates high intentions to quitting the job in employees. Hom and Kinicki (2001) also exemplifies that dissatisfied employees tend to withdraw from their organizations, either through

psychological disconnection or actually quitting job. Workplace loneliness elicit emotional deprivation in employees. In turn, employee shows negative attitude towards organization in form of having intention to quit the job. Additionally, Lee, Mitchell and Wise (1996) identifies an association between lack of interpersonal relationships at work and turnover intentions.

Employees also use the performance-protection strategy whenever they have to face stressor at workplace (Hockey, 1993). As Wright (2007) define the workplace loneliness as the workplace stressor. So, it seem plausible that employees have the intentions to leave the organization whenever they have to face incongruent values and disconnection from social circle at workplace.

H6: workplace loneliness mediates the relationship between value incongruence and intention to quit.

2.7 Facades of Conformity moderate the relationship between Value Incongruence and Workplace Loneliness

Facades of conformity moderate on the value incongruence and workplace loneliness. Facades of conformity are "false representations created by employees to appear as if they embrace organizational values" (Hewlin, 2003, p. 634). It could elaborate as the facial expression or attire nods of employees that he is comfortable with his job. Sometimes, members of organization opportunistically manifest that they are adopting organizational values to fulfill some of theirs personal desired goals (Hewlin, 2003). Moreover, it is all about acting to express organizational values are comprehensively endorsing by the personal values.

Although, it is fact that a person has to endorse the organizational values, policies, rules, regulations, norms to live and survive there. It is also understood that personal values are core values of a person and is dear to him. For example, if a person is possessing values of honesty and hard work but his organization is

demanding the task on time by any means or increase in profitability through shortcuts, he will be misfit in such organization but to live and survive there to get more pay, promotions, he has to adopt organization environment. And through pretense to conform organizational value system, individual perceives easy to fit in that environment which ultimately provides a great help to him in gaining more social and physical resources. And we concluded that the pretending to endorse organizational values gradually becomes the nature and habit of that employee, and he start internalizing the organizational values. As well surplus in physical and social resources negate the effect of psychological resource depletion. This is really happens because individual create the world of happiness and long term success (Hobfoll, 1989).

Now, in organizational literature it has been increasingly acquainted that self-expression in organization has also its benefits (Cable & Kay, 2012; Roberts et al., 2005; Cable, Gino, &Staats, 2013). In such benefits, lowering stress level is also included (Lopez & Rice, 2006; Ryan, LaGuardia, &Rawsthorne, 2005). Therefore, the employee if fulfilling his personal desire through facades of conformity he will definitely will be less stressful. Consequently, will have less feelings of workplace lonelinessbecause such person would never prioritize his values more than organization values and try to be an actor in organization for his personal some other gain such as good performance appraisal report, promotion, bonuses etc.

Additionally, supervisor and managers also encourage positive response of employees at work (Hewlin, Dumas, & Burnett, 2017). Hence, positive relationship build between supervisors and employees at workplace. Ultimately, it reduces the risk of work-related mistake and job insecurity because of having good interpersonal skill with management at workplace (Liu, Zhu & Yang, 2010; Nembhard& Edmondson, 2006). So, it seems plausible to define that whenever employees have incongruent values with the organizational values. By suppressing his/her own values, employee will be less stressful and also it will enhance the employee well-being at work (Ryan, LaGuardia, &Rawsthorne, 2005). In turn, he will less feel workplace loneliness.

H7: facades of conformity moderates the relationship between value incongruence and workplace loneliness such that the relationship of value incongruence and workplace loneliness becomes weaker in presence of facades of conformity and becomes stronger in absence of facades of conformity.

2.8 Research Model

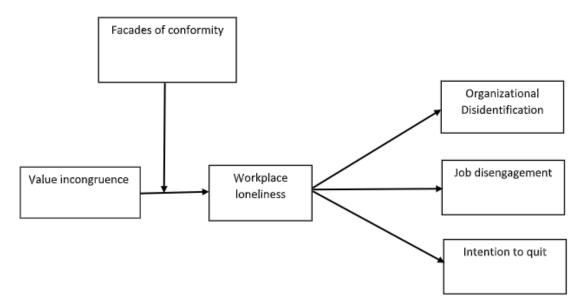


FIGURE 2.1: outcomes of Person-organisation Misfit; examining the mechanism through workplace loneliness and the conditional effects of facades of conformity

2.9 Research Hypotheses

H1: value incongruence has positive and significant impact on organization disidentification

H2: value incongruence has positive and significant impact on Job disengagement

H3: value incongruence has positive and significant impact on intention to quit

H4: workplace loneliness mediates the relationship between value incongruence and organization disidentification

H5: workplace loneliness mediates the relationship between value incongruence and job disengagement.

H6: workplace loneliness mediates the relationship between value incongruence and intention to quit.

H7: facades of conformity moderates the relationship between value incongruence and workplace loneliness such that the relationship of value incongruence and workplace loneliness becomes weaker in presence of facades of conformity and becomes stronger in absence of facades of conformity.

Chapter 3

Research Methodology

In this chapter, we have used some methods and procedures to get accurate result. The discussion of this chapter includes details regarding Design of research, population, sampling techniques, sampling characteristics, instruments and reliability of all the variables and items.

3.1 Research Design

This research is fundamentally designed to find out the impact of value incongruence on employee's negative attitudes at work. We explore that due to value incongruence employee has feelings of loneliness in himself, and these loneliness feelings practices as stressor for the individual and pushes him to show the negative work attitude. Facades of conformity as one possible moderator on value incongruence and workplace loneliness demonstrates that if employee is capable so much to compromise on his value and can do act to adapt the values of organization, can distinguish his personal values from the organizational value system to avoid the confliction. This process is known as "creating the facades" to conform the rules and regulations of organization. The questionnaires we distributed in multiple sectors such as educational sectors, multinational companies and through online forum etc.

3.2 Type of Study

This study is used to highlight the impact of value incongruence on employee negative attitude. As our primary goals of this study were to (a) examine the factor structure of our value incongruence scale and (b) maximize the generalizability of our results across job levels and get the results across a range of employee negative attitudinal and behavioral outcomes. We have distributed 500 questionnaires but responsive rate which we get was 300. From these 300 we found 247 questionnaires fully attempted with concentration by respondents. The sample that was selected for this research was assumed to represent the whole population of Pakistan. This will help to generalize the results from the sample statistics that will likely to be exhibited by the whole population of Pakistan.

3.3 Research philosophy and quantitative research

We empirically tested ours hypothesis by following the hypothetical deductive research method which is wholly based on the determinism philosophy, in which previous research and existing theories were demonstrated and it supports our hypothesis. We have used quantitative methods, as it covers the large scale of population. It is valued by researchers to use quantitative method. Hence, in this research quantitative research method has been used in order to collect the quality data and valid measure through questionnaires instrumentation. For the purpose of correlating variables with each other and for demonstrating the nature of relationship between the variables we have selected the quantitative method which is easy and precisely measurable (Hinkin, 1998).

3.4 Time Horizon

It is taken approximately a long time for data collection of this study. Data has collected in time lag study. In T1, we have collected data about employee's value incongruence and facades of conformity and in T2 we collected the data regarding

his workplace loneliness and organization disidentification, job disengagement and intention to quit the organization. We have assigned the code in form of ID and names of employees. For the convenience of employees, we have collected data either if he just want to mention ID in coding form or mention his name and organization name. We preferred the choice of respondents to make him comfortable.

3.5 Unit of Analysis

Unit of analysis is an important portion of research which analyzed in social sciences research specifically. It comprises individuals, groups, social organizations and social artifacts. From population one element which we pick for brief study is known as unit of analysis. As the current research is focusing on employee's negative attitudes which is regarding the attitudinal response of employee. So, we have the individual employee as unit of analysis which is working somewhere in any organization.

3.6 Population and Sample

3.6.1 Population and sample size

The population which has been denoted in current study contains the employee working in different organizations in Pakistan. For this purpose we have selected the companies from multiple sectors randomly just as public, private, educational, and service sectors from Islamabad and Faisalabad.

We recruited participants through online as well as by personally meeting the employees in their organization. Anmol School, Punjab college, GC University, Agriculture University, post graduate college of science and others academic institutions like Johar academy, step zone academy, Nestle Company and Pepsi company, Saffron pharmaceutical and Saremco group, Rafhanmaiz products limited, bin ilyas, Dawood family takafulare the companies and educational areas and the

fast food restaurants such as fork and knives, pizza hut, burger king and malls i.e. RCG, Sitara, Al-fatch are areas of data collection. Thus, data has collected from multiple sectors i.e. public and private, educational sector and service sectors. They were all assured regarding confidentiality of their responses. Ultimately, it was requested to them regarding honestly fill the questionnaire.

We have targeted multiple sectors for data collection because values are the core beliefs of individual and every company and sector has employee who has incongruent values with comparison of organization. And it is surprising fact concerning Pakistan that value incongruence has mostly observed in educational sector.

We have targeted 20 companies and 500 sample. Companies were further divided in its departments such as Human resource, production, first line managers, and marketing etc. So, some of their department has given back the responses and most of them refuse of misplacing the data. Therefore, we have the less response rate of 247 only.

Values are considered something core source for an individual living in Pakistan as it is the religious based country. Therefore, current research is too genuine to understand the affiliation of people with their values in value incongruent environment and with employee negative attitudes. This is useful study for multinational companies operating in Pakistan because they have some different value system and culture but to operate in Pakistan country they have to opt and adapt the cultural value system of Pakistan to survive and grow. It is also important because the company have to hire the employees from the area of Pakistan. So, they need to opt the value system of Pakistan to save their employee and organization from adverse conditions.

3.6.2 Sample and sampling techniques

Due to scarcity of resources and limitation of time, it is not possible to collect data from whole population. Therefore, we have selected convenient sampling technique to collect data. Through convenient sampling it was easy to randomly select the organizations from Pakistan which predict the authentic picture of whole population.

Respondents were approach on their workplace to fill the questionnaires. The researcher herself collected the data from these sample by providing an introductory information to the respondents regarding introduction herself, academic institution and confidentiality of the data and it is assured to them that data will only use for research purpose and if the respondent would be willing to check the results, the output result would be shared with them. 500 questionnaire has been distributed to the respondents in 20 different companies, schools, restaurants, malls, universities, colleges. And we obtained 49% response rate. Some questionnaires have been distributed through online e-mail and Facebook, Linked in by personally contacting the employees randomly. And mostly has been distributed to employees by meeting them on their workplace. It was hard to collect data from any organization regarding value incongruence. As Pakistani culture has distrust and security issues due to which employee reluctant to provide the data regarding their core beliefs and organization. Data was collected in time lag. Therefore, after analyzing the value incongruence of employee and their creation of facades of conformity, after 15 days lag, we again visited the organization to check the rate of feelings of employee workplace loneliness and negative attitude regarding its organization and job such as organization disidentification, job disengagement and intention to quit. Thus, we got clear and accurate results of our data, demonstrating value incongruence impact on employee negative attitude as well mediating role of workplace loneliness and moderation impact of facades of conformity.

3.7 Sample Characteristics

We have analyzed and controlled these demographics in this study. These are employee gender, age, education, job tenure, organization tenure and organization size which is control variables in this research. Although this research is in time lag and about the value incongruence which is only examined and need to be filled by the employee. So, we have only one questionnaire which has mentioned all demographics in section 1.

Sample characteristic's details are following

3.7.1 Age

Age is considered as one of the demographics. To remove the impact for employee hesitation as most of time females do reluctant to openly mention her age. So, we range the basis of age because respondents sometimes feel uncomfortable to disclose openly.

Table 3.1: Frequency by Age

Age	Frequency	Percent
less than 25	44	17.6
25-30	48	20.4
31-34	64	25.6
35-40	31	12.4
41-44	32	12.8
45-50	21	8.4
51 and above	7	2.8
Total	247	100

It has been shown in Table 3.1 that most of the respondents were having age between the range of 31-34, that means 25.6 of majority respondent were having age ranging 31-34, 20.4% of respondents were having age ranging between 25-30 which is depicting new comers tolerate more problems while adapting the organization value system. So, they face value incongruence and they feel themselves alone at workplace. 17.6% respondents were having age ranging between less than 25 and 12.8% ratio is of those employees who are in the age of 41-44 and 12.4% ratio is of 35-40 ranging age employees. 8.4% only those respondents who have age limit of 45-50 and only 2.8% of the employees were having age range of 51 and above.

3.7.2 Gender

We have differentiated the gender in order to maintain the data quality. As gender is an important demographical element which cannot be overlooked in any organizational behavior research, because behaviors and attitude varies across genders. In Pakistan under study research, it has been observed that the ratio of male employees are more than the ratio of females. Table 3.2 depicts ratio of male and female respondents. We analyze that ratio of male members are more than female. Table shows that 54.4% of the respondents weremale and 45.6% respondents were female.

Table 3.2: Frequency by Gender

Gender	Frequency	Percent
Male	136	54.4
Female	111	45.6
Total	247	100

3.7.3 Education

We have control the level of qualification. Education is something which is not only important at national but to compete internationally it is basic element for a country. It was so important in this research to control the education because normally people having broad exposure with the upgradation of their educational level due to which become able to separate theirs values from their organization. They start to leave their innate values or sometimes they can be a great actor to pretend themselves. It is also acknowledged that people who are highly qualified have mostly face value incongruence in their organization at first when they start and join organization. Through past literature we accumulated that it is possible that underqualified employees may struggle hard to finish their jobs and overqualified employees may suffer from a sense of deprivation (Erdogan & Bauer, 2009).

Qualification	Frequency	Percent
Matric	9	3.6
Intermediate	12	4.8
Bachelors	67	26.8
Masters/M.Phil.	141	57.6
Doctorate	18	7.2
Total	247	100

Table 3.3: Frequency by Education

It has been articulated through result that most of respondents were qualified from whom we collected data. 57.6% ratio is of masters and M.Phil. Respondents. 26.8% were bachelor's degree holder. And 7.2% ratio is of respondents who is educated at doctorate level and 4.8% respondents were intermediate. Only 3.6% respondents were in Matric level among 247 respondents.

3.7.4 Organization tenure

We have collect the data regarding organization tenure in this research in order to understand the value system of organization. Organization tenure gives the meaning regarding time of organization is operating. We have controlled the impact of organization disidentification by control organization tenure. It is possible that with newly established company employee has no affiliation and individual might remain with organization where they have spent a lot of time and psychologically association with that organization (Schneider, Hall, &Nygren, 1971; Wan-Huggins et al., 1998)

Table 3.4: Frequency by organization tenure

Organization tenure	Frequency	Percent
1-3 years	41	16.4
4-6 years	35	14
7-9 years	28	11.2
10-12 years	57	${\bf 24}$
13 and more	86	34.4
Total	247	100

We explored through the data that respondents are 34.4% from those organization which has the tenure more than 31 years or which are operating from past 30 and more years. Thus, the result covers the whole population because most of organizations are too old and have the tenure more than 30 years. 24% respondents are from those organizations which has the 10-12 years tenure. Newly established organization which has tenure1-3 years having the respondent rate 16.4%. 14% responses were generate from those organizations who have 4-6 years organization tenure. And organizations which are operating from 7-9 years, we have collected 11.2% respondent rate from there.

3.7.5 Job tenure:

As job tenure has not been controlled before on any prior (Kreiner&Ashforth, 2004). Although, it has worth to control this variable to get quality data. Job tenure is an important facet of this result. We have collected the data of employee job tenure because the research describes that most of time newly hire employee feels more workplace loneliness. According to the past research it has been articulated that employee whenever enter in an organization, he/she find difficulty in alignment the organizational value system at first but with the passage of some time they get know the difference of their values as compare to organizational value system. Therefore we have controlled the effect of job tenure in our research.

Table 3.5: Frequency by job tenure

Job tenure	Frequency	Percent		
1-3 years	102	40.8		
4-6 years	48	19.2		
7-9 years	39	15.6		
10-12 years	38	15.2		
13 and more	20	9.2		
years				
Total	247	100		

The job tenure 1-3 years of the employees have percentage 40.8%. 40.8%data had been collected from those employees which has the job tenure 1-3 years. The respondents who have 4-6 years job tenure have the ratio 19.2%. With 7-9 years

job tenure, employee's ratio is 15.6% and 10-12 years respondents' job tenure have the ratio of 15.2%. The least ratio is of those respondents who have the job tenure more than 13 years.

3.7.6 Organization size

We also have controlled the organization size which demonstrate the number of employees working in an organization. Because it may be confounded with the organizational antecedents: organizational reputation, and values system.

Organization size	Frequency	Percent
less than 20	33	14
21-40	40	16
41-60	68	27.6
61-80	22	8.8
81-100	18	7.2
100 and more	66	26.4
Total	247	100

Table 3.6: Frequency by organization size

The data defines that respondents mostly 27.6% belongs to that organization which has the organization size 41-60. 26.4% employees are from that kinds of organization which has the maximum organization size 100 and more. The organization which has the size of 21-40 employees, from them data has collected at the ratio of 16%, and the 14% was collected from the least organizational size less than 20 members. Minimum ratio 8.8% and 7.2% respondents were from those organization which has the organization size 61-80 and 81-100 respectively.

3.8 Instrumentation

The nature of all the items included in the questionnaire is such that all the variables including value incongruence, workplace loneliness, facades of conformity, organization disidentification, job disengagement, intention to quit is to be filled by the employees themselves.

All items in the questionnaire were rated by using a 5-points Likert-scale where 1 (strongly disagree) to 5 (strongly agree), unless otherwise stated.

3.8.1 Measures

Data was collected through the questionnaires selected from authentic sources through adoption of those questionnaires. Thus, we collected the data through these questions which were in English language but has been translated in Urdu where the respondent demand. Some questionnaires were also distributed through e-mail, social media to the employees and collected the data through google doc questionnaire. As this is technological era, it is more convenient for the employees to fill the questionnaire online as compare to paper-pencil method. Although, both of them used for data collection purpose and have not any impact on the quality of data (Church, Elliot, & Gable, 2001).

All variables items such as value incongruence, workplace loneliness, facades of conformity and intention to quit, organization disidentification, job disengagement were responded by employees. All the items of the questionnaire are to be filled on a 5-points Likert-scale where 1 represents (strongly disagree), 2 represents (disagree), 3 represents (Neither agree nor disagree), 4 represents (Agree) and 5 represents (strongly agree). The scale was approved by reliability test.

The questionnaire has 7 sections. First section is about the demographics and control variables which is must be answered by respondent. In section 2 we have asked about the value incongruence items and in section 3 the facades of conformity items has placed. On the other hand, in section 4, we have asked about the workplace loneliness items. In 5, 6 and 7 sections, all dependent variable's items such as intention to quit, job disengagement and organization disidentification has been asked correspondingly.

As it is time lagged study from 15 March to 6 April. We have thoroughly collected the data from employees in t1 and t2. In t1 employee responded his value incongruence and creation facades of conformity. And in t2 employee mark his feelings of workplace loneliness as well rising negative attitudes on Likert scale ranged from

1 (strongly disagree) to 5 (strongly agree). The data for value incongruence and facades of conformity was collected along with demographic data at t1. In t1 we visited the colleges, universities, restaurants, academies and companies during 3 days in Islamabad and Faisalabad. And we get the response rate 80%.

At second time interval t2 (15 days after t1), data for workplace loneliness was collected along with the dependent variables. In order to match the questionnaires, secret codes or employee ID were assigned to each employee. A total of 247 responses were collected and used for analyses. In t2, many of employees has refused to again fill the data. And many employees from university and companies were on holiday. Some of the institutes such as schools and production departments also misplace the data.

The data was collected by providing the confidentiality assurance to respondents. So, they feel free to provide accurate data. Questionnaire were distributed 500 in number, but the response rate was 49% only 247 questionnaire we got back. Time lag study is the major reason behind the large amount of loss questionnaires.

3.8.2 Value incongruence

Three items developed by Cable and DeRue (2002) were adapted tomeasure value incongruence. Likert-type scales ranging from 1 (strongly disagree) to 5 (strongly agree) were used. Items are "The things that I value in my life are very similar to the things that my organization values," "My personal values match with my organization's values and culture," and "My organization's values and culture provide a good fit with the things that I value in life." The items were reverse scored to reflect incongruence.

3.8.3 Workplace loneliness

We measured employees' workplace loneliness using adapted version of the 20item UCLA Loneliness Scale (Ozcelik & Barsade, 2018) which is based on the developed UCLA Loneliness Scale (Russell et al., 1980), the most widely used loneliness measure in the psychological literature. Sample items included "I feel left out in this organization. "I lack companionship at my work," "There is no one I can turn to in this organization," and "I am no longer close to anyone in this organization." The responses will be obtained through 5 point Likert scale ranging from 1 (strongly disagree) to 5 (strongly agree).

3.8.4 Intention to quit

Intention to quit was measured by a scale developed by Colarelli (1984) composed of the following three items "If I have my own way, I will be working for (name of organization) one year from now" (reverse scored), "I frequently think of quitting my job," "I am planning to search for a new job during the next 12 months" These items were anchored from 1 (strongly disagree) to 5 (strongly agree).

3.8.5 Job disengagement

We have adopted the OLBI (Oldenburg Burnout Inventory) scale of (Demerouti & Mostert, 2010) for job disengagement, composed of the 16 items. Answering categories are1 (**strongly disagree**) to 5 (**strongly agree**). Sample items included "I always find new and interesting aspects in my work", "There are days when I feel tired before I arrive at work" and "It happens more and more often that I talk about my work in a negative way".

3.8.6 Organization dis-identification

For organization dis-identification we have adopted the scale of (Kreiner&Ashforth, 2004). The scale is included six (6) items. Sample items are "I am embarrassed to be part of this organization" and "This organization does shameful things", "I have tried to keep the organization I work for a secret from people I meet". The responses will be obtained through 5 point Likert scale ranging from 1 (strongly disagree) to 5 (strongly agree).

3.8.7 Facades of conformity

We assessed facades of conformity using a 6-item scale by Hewlin (2009). The response ranged from 1 (**strongly disagree**) to 5 (**strongly agree**). An example of an item is: "I behave in a manner that reflects the organization's value system even though it is inconsistent with my personal values".

Table 3.7: Instruments

Variables	Source	Items
Value incongruence	Cable and DeRue (2002)	3
(IV) Work place loneliness (Med)	Ozcelik and Barsade (2018)	20
(/	Kreiner and Ashforth (2004)	6
(DV 1) Job disengagement	Demerouti and Mostert (2010)	
(DV 2) Intention to quit	Colarelli (1984)	16
(DV 3)	,	3
Facades of conformity (Mod)	Hewlin (2009)	6

3.8.8 Statistical tool

At first, single linear regression was carried out in other to study the casual relationship between the Independent variable "value incongruence" and Dependent variables "organization disidentification, job disengagement and intention to quit" one by one. Regression analysis normally run for the purpose to study the impact of multiple factors on the dependent variables under the study. Regression analysis assured the previous study regarding the variables is still supporting the acceptance or rejection of the proposed hypothesis or not.

Then for further analysis three steps of Preacher and Hayes (2004) were tested. In these three steps, first we put our dependent variables i.e. organization disidentification, job disengagement and intention to quit in the outcome column one by one, then our independent variable i.e. value incongruence in the IV column and after that we have to put all the demographics in covariant column. Along with all these steps, we chose our Model number, as we will perform both mediation and moderation through Preacher and Hayes. Therefore, we will separately perform the analysis both for mediation and moderation by selecting model 1 for moderation and model 4 for mediation respectively for both analyses.

3.8.9 Reliability analysis of scales used

Reliability is about giving consistent and the same result again and again when item is used to test over a number of time for scale. Reliability of scale depicts the ability of the scale to give consistent results when it is being tested for number of times. In this research. We have used the value of Cronbach alpha to have an idea about the reliability of our scale items. This value states the internal reliability of the variables. The value of Cronbach alpha tells about if variables have a link between them or nor along with that it also measures the single construct. Cronbach alpha have a range from 0 to 1. The higher the value, the higher is the reliability of the scale to measure the construct it is meant to measure. Value of alpha above 0.7 is considered to be reliable and standard. On the other hand below 0.7 value is considered to be less reliable in measuring the selected set of construct. Under the defined table 3.6, the values of Cronbach alpha has shown about all scales used in the data.

Table 3.8: Scale reliabilities

Variables	Cronbach's Alpha	Items		
Value incongruence	0.901	3		
Facades of conformity	0.733	6		
Workplace loneliness	0.895	20		
Job disengagement	0.876	16		
Intention to quit	0.73'	3		
Organization disidentifi-	0.806	6		
cation				

It is declared from table that all the values of Cronbach alpha for the items used under the study are above 0.7. The items such as organization dis-identification, value incongruence, workplace loneliness and job disengagements are above the

value of even .8 which demonstrates that these scales are highly reliable to be used in this study according the context of Pakistan.

3.9 Data Analysis Techniques

We have collected the entire responses 247 and run test and analyze the data on the SPSS software version 21. We have gone through a number of procedures in the period of data analysis. Some of them are as follows:

- 1. First of all, we have selected only those questionnaires for analysis purpose which were accurately filled by respondent.
- 2. Each variable of the questionnaire were coded and each coded variable was used for data analysis.
- 3. Frequency table has drawn in regard to explain the sample characteristics.
- 4. Descriptive statistics was conducted in form of numerical values Reliability of all the variables was checked through Cronbach coefficient alpha.
- 5. Correlation analysis was conducted in order to know whether there is a significant relationship exist between the variables understudied in this research or not.
- 6. Single linear regression analysis of Independent and Dependent variables was conducted.
- 7. Preacher and Hayes Process was used for conducting mediation and moderation to determine the existence of the role of mediator and moderator between the Independent and dependent variables.
- 8. Through correlation and Preacher and Hayes method, the intended hypotheses were tested to check the rejection and acceptance of the proposed hypothesis.

Chapter 4

Results

Chapter 4 contains the brief interpretation of analysis and findings of the data. The chapter comprises the summary of all findings such as descriptive statistics, correlation analysis, and mean, moderating and mediating regression analysis. It is also involves description of acceptance and rejection of each hypothesis along with results, discussion and summary of hypothesis.

4.1 Descriptive Statistics:

Descriptive statistics is a process which numerically defines the characteristics of data in meaningful order. Current study findings and measurements delineate important information. These useful results of analysis replicates the sample size, minimum and maximum values, mean values and standard deviation values of the data.

This analysis reflects the sample size, least and greatest esteem, and mean values and standard deviation values of the data. Mean esteem is about the average value of whole responses while standard deviation depicts the variation of responses from their mean values. In this study all variables were measured through 5-point Likert scale.

Moreover, all the findings and distinctive measurements had been outlined into masterminded and outlined shape. The gathered data under this examination cation

has been shown in tabular form as beneath. Subsequent Table represents some significant figures which further representing the whole data.

Variables \mathbf{N} Min Max Mean S.D2 Value incongruence 247 4.67 3.19 0.81Facades of conformity 1.67 247 5 3.43 0.68 Workplace loneliness 247 1.55 4.2 3 0.66 Intention to quit 3.08 0.922471 5 Job disengagement 247 1.63 4.5 3.18 0.68 Organization disidentifi-247 1 2.16 0.72 5

Table 4.1: Descriptive Statistics

The table 4.1 reveals descriptive of whole data into six segments. The principle segment is about brief detail of factors. In the second segment the sample size explained. In third and fourth segment the minimum and maximum values has been demonstrated of the collected information. All the six variables has been examined were estimated from value 1 to 5. We have reported mean and standard deviation values in 5 and 6 segments of all 6 variables. Thus, the mean value of the value incongruence is 3.19 and standard deviation value is 0.81. The mean value of facades of conformity is 3.43 and the standard deviation value was 0.68 respectively. The autonomous variable i.e. workplace loneliness has a mean of 3.00 and a standard deviation of 0.66. The mean value of intention to quit is 3.08 and standard deviation value is 0.92. The variable job disengagement demonstrates a mean and standard deviation estimations of 3.18 and 0.68 individually. By going through this way to find the result, organization dis-identification turned up a mean of 2.16 and a standard deviation 0.72.

4.2 Correlation Analysis

Correlation analysis tells us about the nature of variation among two variables. The variation is examined between two variables that either variables vary together at the same time or not. Hence, correlation always entails in between the ranges of -1 to +1. Principally, this analysis of correlation doesn't entail relationship

between two or more than two variables as it is different from the regression analysis.

The relationship of factors broke down in perspective of affecting in the same or inverse course while eliminating the zero association. Positive correlation state the degree to which both variables increase and decrease in parallel form while negative correlation specify the degree to which one variable increase as other decrease.

Pearson correction analysis computes the correlation coefficient which is usually approach for examining dependence among two quantities. Correlation coefficient limit ranges in between -1.00, +1.00 (+1.00 values specifies a positive association, while negative esteems i.e. -1.00 demonstrate negative association among the factors). However, strong/high correlation values extends up to -1.0 to -0.5 or 1.0 to 0.5. Value ranges from -0.5 to -0.3 or 0.3 to 0.5 is moderate correlation. And the value ranked under range -0.3 to -0.1 or 0.1 to 0.3 involve in weak/lowcorrelation. When the worth of association is 0, this represents that there is no correlation between the variables.

Table 4.2: Correlation analysis

Sr.	Variables	1	2	3	4	5	6
no.							
1	Value incongruence	1					
2	Workplace loneliness	.471**	1				
3	Intention to quit	.471**	.362**	1			
4	Job disengagement	.617**	.538**	.505**	1		
5	Organization Disidenti-	.176**	.147*	.156*	.197**	1	
	fication						
6	Facades of conformity	.160*	0.07	.183**	0.092	0.117	1

N = 247, *p < 0.05, **p < 0.01

The values of correlation are depicting the magnitude and nature in between variables relationship. Table 4.2 exhibiting the correlation among variables, in which some variables are highly and some are correlating with moderate degree. Through the output we found that there is positive and significant correlation exist between value incongruence and workplace loneliness where r = 0.471 and p < 0.01. There is

positive and significant correlation exist between value incongruence and intention to quit where r=0.471 and p<0.01. Moreover, value incongruence is positively and significantly correlating with job disengagement where r=0.617 and p<0.01. And there is positive and significant correlation exist between value incongruence and organization disidentification r=0.176 and p<0.01. Value incongruence is positively and significantly correlated with facades of conformity where r=0.160 and p<0.05.

Workplace loneliness is highly and significantly correlated with intention to quit, (r=0.362, p < 0.01), and workplace loneliness is highly and significantly correlated with job disengagement where r=0.538 and p < 0.01. Workplace loneliness is moderately positive and significantly correlated with organization disidentification with (r=0.147, p < 0.05). Intention to quit is positively and significantly correlated with job disengagement (where r=0.505, p < 0.01), While correlation between intention to quit and organization disidentification is moderately and significant with (r=0.156, p < 0.05). Intention to quit is highly and significantly correlated with facades of conformity with (r=.183 and p < 0.01). Job disengagement is highly and significantly correlated with organization disidentification with (r=0.179 and p < 0.01). Results reveals that there is positive association between dependent variables (intention to quit, job disengagement and organization disidentification), mediator (workplace loneliness) and independent variable (value incongruence) whereas moderator (facades of conformity) has significant association with intention to quit and value incongruence.

4.3 Regression Analysis

As it has been already explained above that correlation demonstrates the existence of relationship between variables but we could not only rely on the existence of relationship between variables but we also needed the information of causal relationship which tells us about how much other variable effected due to the change in one variable. Therefore, there is strong need to practice the regression analysis. We able to know the dependence of one variable on one more variables. The

correlation analysis is not sufficient to driving the connections between factors. To have information of causal relationship between factors, regression investigation is utilized. Regression analysis revealed the result regarding cause and effect relationship. It expresses that how much variation in dependent variable covers by independent variable as well as how much change occur in dependent variable due to the one unit change in independent variable. The regression analysis can proceed through different tools such as Baron and Kenny (1986). We have use the Hayes (2013) method for convenience and suitability of the study. This research has used the Hayes (2013) for both mediation and moderation regression analysis. Moderation regression analysis is conducted to examine the interaction effect of facades of conformity on value incongruence and workplace loneliness. Hence, mediation regression analysis was conducted to examine the effect of workplace loneliness in between value incongruence and intention to quit, job disengagement and organization disidentification. According to the proposed study, there are all three dependent variables i.e. intention to quit, job disengagement and organization disidentification, so we have regress all one by one and it has been shown in tables below.

Table 4.3: Regression Analysis Results for intention to quit, job disengagement and organization disidentification

Predictors	DV1 OD			DV2 JD			DV3 ITQ		
	В	R^2	ΔR^2	В	R^2	ΔR^2	В	R^2	ΔR^2
IV:									
Step 1									
Control variables		0.027			0.056			0.049	
Step 2									
Value in- congruence	.194**	0.064	.037**	.608***.	0.419	.363***	.484***	0.279	.230***

Control Variables: age, education, organization tenure, job tenure, organization size N=247, ***p<0.001, **p<0.01, * p<0.05

Value incongruence and organization disidentification

Table 4.3 delineating the result of hypothesis testing. Hypothesis 1 affirms the positive association between value incongruence and intention to quit. The result

also reveals the direct and positive association of value incongruence and organization disidentification. Our primary step was to control the demographics i.e. Age, education, organization tenure, job tenure, organization size through one way ANOVA. Then in next step we investigated the result through regression analysis. In above table 4.3, regression analysis examined the degree to which a unit change in value incongruence (IV) brings an adjustment in organization disidentification (DV coefficient) of .194 was found with the p value 0.002. Which fulfils the states of a profoundly connection between value incongruence and organization disidentification. So, Hypothesis 1 is accepted.

Value incongruence and job disengagement

Understudy the 2nd hypothesis reveals that value incongruence has the positive association with job disengagement. And the result of regression expresses the strength of proposed relationships. We regress the job disengagement on value incongruence and accumulated result demonstrate that standards are meeting the threshold values. Regression analysis of value incongruence is a reason to employee job disengagement which profoundly huge connection. The $R^2 = .419$ and $\beta = 0.608$, while p = 0.000 which depicts the positive and significance of direct relationship between value incongruence and job disengagement. So, thus, it proves the acceptance of hypothesis 2.

Value incongruence and intention to quit

3rd hypothesis also proposed positive relation between value incongruence and intention to quit. According to the above mentioned values in table 4.3, it shows that one unit change in value incongruence brings about 48% (DV coefficient) change in intention to quit where p=000, demonstrate the significance of relationship and $R^2=0.279$. A simple linear regression analysis was conducted to evaluate how well value incongruence predicts intention to quit. The demographics were controlled in first step and value incongruence was added in second step to check

the relationship. All values shows significant result, on that basis we can accumulate result about acceptance of hypothesis 3. Hence we finalize that all prior 3 hypothesis are accepted.

4.3.1 Mediation Analysis Results

Table 4.4: Mediation analysis

DV	Effect of IV on M (a path)		Effect M on (b pa		Total ef IV on (c pa	DV1	of IV	t effect on DV1 path)	•	results for t effects	Indirect effect size
	В	t	В	Т	В	t	В	t	LL 95% CI	UL 95% CI	В
VI	.36***	8.14	.13	1.6	.17**	3.1	.12*	1.98	0100	.1146	.0481

Control Variables: age, education, organization tenure, job tenure, organization size N=247, ***p<0.001, **p<0.01, * p<0.05, No. of bootstrap resample = 5000 *IV = Value incongruence, M = workplace loneliness, DV1 = organization disidentification

To test the hypothesis 4 we have to run the mediation analysis. In hypothesis 4, it is proposed that workplace loneliness mediates the relationship between value incongruence and organization disidentification, which further identifies an employee's state of emotional exhaustion due to feelings of being loneliness at workplace that makes him disidentify from his organization. Following to the stated results, we concluded that value incongruence has the direct effect on the organization disidentification, but workplace loneliness do not mediate the relationship. As the effect of M on DV demonstrates that B= .13 and is insignificant due to p value is .09 which is above the threshold value which is <.05. t value is also less than 2. Moreover, the lower limit of bootstrap value is -0.100 and upper limit is 0.1146, declares having the zero value between both limits. Hence, it proves the rejection of hypothesis. So, we concluded that workplace loneliness does not mediates the relationship between value incongruence and organization disidentification and hypothesis 4 is rejected.

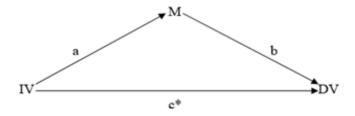
In hypothesis 5 we propose that workplace loneliness mediates the relationship between value incongruence and job disengagement. We argue that if employee found incongruent values system at workplace as compare to his own, he will feel

DV	on	Effect of IV on M (a path)		Effect of M on DV2 (b path)		Total effect of IV on DV2 (c path)		effect n DV2 nth)	Bootstrap results for indirect effects		Indirect effect size
	В	t	В	t	В	t	В	t	LL 95% CI	UL 95% CI	В
VI	.36***	8.14	.32***	5.9	.50***	12.3	.38***	8.92	.0763	.1738	.1197

Table 4.5: Mediation analysis

Control Variables: age, education, organization tenure, job tenure, organization size N=247, ***p<0.001, **p<0.01, *p<0.05, No. of bootstrap resample = 5000 *IV = Value incongruence, M = workplace loneliness, DV2 = job disengagement

alone himself at workplace due to having distinguish values as compare to the systematic values. Thus, this mechanism leads employee towards disengagement from job. We have run this mediation test on SPSS Hayes (2013) PROCESS macro by applying model 4. In next step, we investigate multiple paths a, b, c and c' respectively. According to Preacher and Hayes process there are total three effects that has to ascertain total effect, direct effect and indirect effect.



Total Effect:

Total effect demonstrates the effect of IV value incongruence on DV job disengagement. Total effect of value incongruence on job disengagement is 0.50 with the significant p value 0.000. It displays that 50% variance occurs in job disengagement of employee due to value incongruence. The lower limit of bootstrap is .0763 and upper is .1738 and zero is absent in the 95% certainty interim. Hence, we concluded that H5 is accepted.

Direct Effect:

Through the result of direct effect we find out the effect of IV value incongruence on DV job disengagement with the effect of mediating role workplace loneliness. Hence, we found the outcome with the presence of mediation workplace loneliness B=0.38 with the significant p value (p = 0.000). Eventually we compile the result with disclosure about variance occur in job disengagement 38% while in presence of workplace loneliness. The bootstrap limits also have no zero between lower and upper limits.

Indirect Effect:

Indirect effect demonstrates the existence of mediation i.e. value incongruence mediates the relationship between value incongruence and job disengagement. The bootstrap values are predicting the significant results because the lower limit and upper limit are .0763 and .1738 individually. There is absence of zero value between both limits lower limit and upper limit. Therefore, the results are supporting the H5 and this hypothesis is accepted.

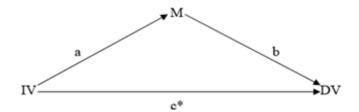
Table 4.6: Mediation analysis

DV	Effect of IV on M (a path)		Effect of M on DV3 (b path)		Total effect of IV on DV3 (c path)		Direct effect of IV on DV3 (c' path)		Bootstrap results		Indirect
	В	t	В	t	В	t	В	t	LL 95% CI	UL 95% C	I В
VI	.36***	8.14	.29***	3.38	.55***	8.80	.44***	6.40	.0431	.1935	.1085

Control Variables: age, education, organization tenure, job tenure, organization size N=247, ***p<0.001, **p<0.01, * p<0.05, No. of bootstrap resample = 5000 *IV = Value incongruence, M = workplace loneliness, DV3 = intention to quit

From Table values mentioned above, it can be articulated that impact of value incongruence on intention to quit through workplace loneliness is significant. In other words it is proved that hypothesis 6 is accepted where we argue that workplace loneliness mediates the relationship between value incongruence and intention to quit. The upper and lower points of bootstrap results are .0431 and .1935 and zero is absent in the 95% certainty interim, which manifests that mediator links

this relationship between IV and DV, and provides a strong support in acceptance of hypothesis 6. We have run the analysis on Hayes 2013, so, the all paths a, b, and c are investigated through the result.



Total Effect:

Total effect demonstrates the effect of IV value incongruence on DV intention to quit. Total effect of value incongruence on job disengagement is 0.55 with the significant p value 0.000. It displays that 55% variance transpires in employee's intention to quit due to value incongruence. Hence, we determined the acceptance of H6.

Direct Effect:

Through the result of direct effect we find out the effect of IV value incongruence on DV intention to quit through the mechanism of workplace loneliness. Hence, we found the outcome where, B=0.44 with the significant p value (p = 0.000). , we found and result expose that variance occur in job disengagement 44% in presence of workplace loneliness. The bootstrap limits also have no zero between lower and upper limits which shows that values are significant of hypothesis.

Indirect Effect:

Indirect effect demonstrates the existence of mediation i.e. value incongruence mediates the relationship between value incongruence and intention to quit. Results reveals that the bootstrap values are also describing the significant results because there is absence of zero value between both limits lower limit and upper limit. The lower limit of bootstrap is .0431 and upper is .1935 and zero is absent in the 95% certainty interim. Therefore, the results are supporting the H6 and this hypothesis got acceptance.

4.3.2 Moderation Analysis:

For moderation analysis, we employ model 1 of Process macro through SPSS Hayes (2013). In hypothesis 7, we have hypothesized that facades of conformity moderates the relationship between value incongruence and workplace loneliness such that the relationship of value incongruence and workplace loneliness becomes weaker in presence of facades of conformity and becomes stronger in absence of facades of conformity.

Table 4.7: Moderation analysis

DV	Effect of VI on WPL		Effect of FOC on WPL		Effect of VI × FOC on WPL		Bootstrap indirec	Indirect effect size	
	В	t	В	Т	В	t	LL 95% CI	UL 95% CI	В
	.94***	4.24	.57**	2.71	17	-2.68**	3014	0462	1738

N=247, *p<0.05, **p<0.01, ***p<0.001, No. of bootstrap resample = 5000 * VI=Value Incongruence, WPL = workplace loneliness, FOC = Facades of conformity.

We have conducted the result of hypothesis 7. Table 5 shows the results of moderation analyses. It is found that the interaction term of facades of conformity on workplace loneliness which displayed the significant result. According to the above mentioned table values effect of (IV) Value incongruence on (MED) workplace loneliness is significant where B=.94 with the significant p value (P=0.000). The bootstrap values also show significant relationship, upper limit and lower limit are (-.3014 .and -.0462 respectively) thereby accepting the hypothesis 7 and proposed that facades of conformity moderates the relationship between value incongruence and workplace loneliness such that the relationship weakened in the presence of facades of conformity.

The Result of Moderation is also supported through Moderation Graph shown in figure 4.1

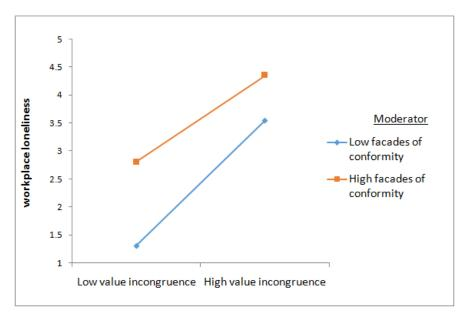


FIGURE 4.1: Moderation Graph

In figure 4.1 upward slope of the lines indicates a positive association between value incongruence and workplace loneliness. The orange line represents high FOC whereas blue line reflects low FOC. Position of the lines represents the relationship between value incongruence and workplace loneliness. As orange line lies below the blue line with asteeper slope, it represents that in case of high FOC, the association between value incongruence and workplace loneliness is weaker, while the bold line lies above the dotted line with more steeper slope which shows that in case of low FOC, the association between value incongruence and workplace loneliness is stronger. The graph clarifies the buffering role and direction of FOC between value incongruence and workplace loneliness

Table 4.8: Summary of Accepted and Rejected Hypotheses

Hypotheses	Statements	Results
H1	Value incongruence has positive and significant	Accepted
H2	impact on organization disidentification Value incongruence has positive and significant impact on Job disengagement	Accepted
H3	Value incongruence has positive and significant	Accepted
H4	impact on intention to quit Workplace loneliness mediates the relationship between value incongruence and organization-	Rejected
H5	disidentification Workplace loneliness mediates the relationship between value incongruence and job disengage-	Accepted
H6	ment. Workplace loneliness mediates the relationship between value incongruence and intention to quit.	Accepted
H7	facades of conformity moderates the relationship between value incongruence and workplace lone- liness such that the relationship of value incon- gruence and workplace loneliness becomes weaker in presence of facades of conformity and becomes stronger in absence of facades of conformity.	Accepted

Chapter 5

Discussion, Conclusion, Practical and Theoretical Implication,
Research Limitations and Future
Directions

5.1 Discussion

The main objective of present research is to analyze the linkage between value incongruence and employee's negative attitudes i.e. organization disidentification, job disengagement and intention to quit by focusing on workplace loneliness and facades of conformity. The findings suggest many unanswered questions, as we have conducted this research in the context of Pakistan. The data has been collected from the multiple sectors in Pakistan. Results of my research reveals some particular contribution to literature.

First of all, consistent with previous studies (Kristof, 1996; Deng et al.,&Vogel, Rodell,& Lynch 2016; Edwards & Cable,2009), current study has found positive association between value incongruence and employee's negative attitudes. The first hypothesis of current study reveals that value incongruence has positive association with organization disidentification. This hypothesis provides evidence of

Conclusion 59

being accepted through understudy result. Value incongruence proves to be an origin of many negative attitudes of employees but it is concluded that organization disidentification is also one of the great factors which employee demonstrates due to incongruousness to their own personal and organizational values.

Elsbach and Bhattacharya (2001) describes that due to mismatch of personal and organizational values' most of the time individual separates his identity from organization and expresses disidentification. In current research, results also prove this hypothesis 1 that value incongruence has positive and significant association with organization disidentification.

The results also corroborate the positive outcomes of our second hypothesis that value incongruence leads to job disengagement which is also supported from previous studies. Literature manifests that job disengagement is a consequence of lack of organizational support (Rastogi, Pati, Krishnan, & Krishnan, 2018). When there is value incongruence, individual considers himself less esteemed by the organization (Edwards & Cable, 2009). Thus, the authenticity of this hypothecation is finally proved in present research that value incongruence has positive association with job disengagement. It is also beyond doubt that there is a positive link of value incongruence and intention to quit (Bao et al., 2013; Kristof-Brown et al., 2005; Cennamo& Gardner, 2008). Moreover, workplace loneliness efficiently plays a role of mediator between value incongruence and dependent variables i.e. organization disidentification, job disengagement and intention to quit. Thus, current studyhas brought into light that hypothesis 5 and 6 also gained acceptance respectively.

The element of workplace loneliness proves to be an antecedent of job disengagement and intention to quit. However, contrary to our initial expectations, the workplace loneliness does not mediates the relationship between value incongruence and organization disidentification. So, it is evinced that due to value incongruence there are detrimental effects occur on employee's job performance. After conducting analysis, this fact is unveiled that facades of conformity also plays the role of moderator between value incongruence and workplace loneliness. So, the

findings divulge that H7 is accepted. The detailed discussion on each hypothesis is as following:

5.1.1 Hypothesis H1:

This hypothesis 'there is affirmative association between value incongruence and organization disidentification, has been supported by reason. The repercussions of understudy examination demonstrate noteworthy relationship (B=.172, t=3.100, p=.002). The t value is 3.1, which is above the 2 esteem indicates the credibility of the relationship.

Moreover, the B co-proficient turns out to be .172 which exhibits one unit change in value incongruence that will lead to increment in organization disidentification by 17.2%. The relationship between value incongruence and organization disidentification also has linkage to the past study as well (Brown & Williams, 1984; Elsbach & Bhattacharya, 2001) which provides evidence for the positive relationship of value incongruence with organization disidentification. According to the disidentification definition, "a cognitive separation between one's identity and one's perception of the identity of an organization" (Elsbach& Bhattacharya, 2001, p.397) it is declared that either employee identifies or disidentifies from the organization is solely based on the personal perception and cognition of that employee. It is noticeable that personal values are core and stable values which are the part of one's upbringing and deeply associated with one cultural background and social status(Lachman, 1988). Moreover, Values are the personal beliefs for an individual which provides for him/her the direction of decision making to take action. From above stated evidences, it is showed to be true that these values are congruent and align with the organizational values, it will be more convenient and easy for individual to survive in such type of organization. Thus, employees also perceive that they are valuable for the organization. Hence, they will be more committed to their organization. On the contrary, employee will be pressurized to suppress his own values for the sake of organizational value system. As organizational values are the developed system of shared values which is problematic for one individual to challenge. Therefore, incongruent values are alike competing

values for the individual due to which employee starts distancing himself from the organization because he finds the difference in attribution between him and organization (Elsbach& Bhattacharya, 2001). Organization disidentification also prompts disconnection between oneself and the organization (Kreiner&Ashforth, 2004). Therefore, when there is value incongruence, employee tries to disconnect himself from those values which are against of his personal values. In result, he disidentifies himself from the organization. So, incongruent values are the major source of organization disidentification.

5.1.2 Hypothesis H2:

The hypothesis that 'Value incongruence has positive and significant impact on job disengagement' is also accepted.

Results shows the conspicuous relationship between value incongruence and job disengagement (B= .508, t= 12.329, p= .000). Value incongruence has a t value 12.329 which declares the high importance of relationship. The t esteem which is more than 2 demonstrates that the results are fair and up to standard. Hence, the remarkable t estimation which is 12.39 shows measurably noteworthy connection of value incongruence with job disengagement. B coefficient value is .508 which again describes the strong relationship between value incongruence and job disengagement. As the one unit increase in value incongruence will lead to increase 50.8% change in job disengagement. That's why accordance to the given results, we can say that employees' job disengagement is particularly associated with their incongruent values in organization. In literature it has been tested that there is positive association between value incongruence and job disengagement (Rastogi, Pati, Krishnan, & Krishnan, 2018). Values are the core beliefs which play a vital and dominant role in one's life. Therefore, it is difficult for anyone to be apart from his enduring values which are also his core beliefs. The values also provide the way for living standards to human beings. And in the organization level, when an employee faces incongruence values, he/she needs to suppress personal values which is a great trouble for him. To suppress one's own values and the extra effort to align the personal and organizational values demand more time and energy

that is squeezing and intolerable for a long time. Moreover, the whole procedure and extra efforts make actual work meaningless for the employee. And still the managers evaluate that employee's performance is inadequate. The misbalance of extra job effort and poor result of performance appraisal makes employee emotionally exhausted. Which in turn, disengaged the employee from his job. However, if organization focuses on this problem and tries to overcome it, employees will become more committed to their jobs.

5.1.3 Hypothesis H3:

3rd hypothesis of the study also provides the well supported results through data collection. It is hypothesized that Value incongruence has positive and significant impact on intention to quit. When there is value incongruence in organization, employees have high intention to quit the job. Previous literary works also support this hypothesis by providing evidence about positive association between value incongruence and intention to quit (Dolan et al., 2011; Bao et al., 2013; Kristof-Brown et al., 2005; Verquer et al., 2003; Cable & Judge, 1996; Lauver& Kristof Brown, 2001; Cable & DeRue, 2002). Value incongruence leads to job dissatisfaction and in case of having some optimal opportunity of employment, employee quits job. Otherwise, he or she will has the high intentions to quit the job (Wheeler et al., 2007).

To decrease the turnover ratio from organization is a great challenge for managers. Subsequently, through this research, more authentic results are exhibited about exploring the reason of high intention to quit. So, managers should try to reduce the incongruent values of employees with organizational value system and try to align them with organizational value system. Thus, this will be helpful for the organization to have reduction in turnover rate. In former study, it has been identified that employees who have high intention to quit the job, often they quit(Elangovan, 2001). Hence, if there is value congruence between employee and organization, employee will be more satisfied from his job. In result, he will be more committed with his organization and has the least intention to quit job.

5.1.4 Hypothesis H4:

Concerning this hypothesis 'Workplace loneliness mediates the relationship between value incongruence and organization disidentification' no empirical data from previous research is found. The results related to it, can only be considered a beginning and the findings represent a work-in progress. Workplace loneliness is related to the evaluation of one's affiliative relations at work place. It also tests that innate requirement of belongingness is being met by the organization and coworkers or not. In previous research, it has been mentioned that workplace loneliness is different from the other related constructs i.e. workplace ostracism and solitude (Heinrich &Gullone, 2006; Ozcelik&Barsade, 2018). Workplace loneliness negatively affects the job performance of employees.

In present research, it is hypothesized that workplace loneliness mediates the relationship between value incongruence and organization disidentification. This hypothesis is rejected for having dissatisfactory results. The effects of workplace loneliness on organization disidentification show insignificant results. As the results are (B=.132, t=1.66, p=.097). t value is less than 2 and p value is greater than .05 that is above than threshold estimates. B coefficient is .132. Less than 2 t value declares that results are statistically insignificant.

There could be a bundle of reasons for the rejection of current hypothesis. In past literary works, it is declared that identification with an organization enhances the employee's self-esteem, distinctiveness and self-continuity (Hogg and Abrams, 1988; Dutton et al., 1994). And it is also proved through past research that due to value incongruence, employee exhibits organization disidentification (Elsbach& Bhattacharya, 2001). But according to current research, it is investigated that workplace loneliness does not mediates the relationship between value incongruence and organization disidentification and is rejected. As workplace loneliness itself creates negative effects on employee's job performance and develops the cognition of high intention to quit. But in reality workplace loneliness does not mediates the relationship between value incongruence and organization disidentification. There could be some other possible mediation. The main reason behind this workplace loneliness is the "deprivation" of relationship at workplace which

one desires. On the other hand, 'disidentification' term demonstrates someone or something as "opponent" or "rivals" etc. So, on the basis of above mentioned contrast ideas, it is clarified that if one employee is already have the feelings of deprived relationship at one place, he will not disidentify that place further. According to past research, disidentification is about the psychological distance of someone from that organization. (Whetten, 2007, p.259). Moreover, it is concluded through previous research that people have innate desire to form social bonds and association (Lawrence & Nohria, 2002). Therefore, if the employee already has the feelings of social deprivation, he will not go for further distancing himself from the organization in order to survive in that organization. Cacioppo and Patrick(2008) define that for an individual, belongingness to others is considered fundamental human need just like hunger and thirst. With compliance of conservation of resource theory, current study finds out that people tries to avoid the resource loss because man tries to create the world which provides him success and happiness in long-standing (Hobfoll, 1989). Therefore, this dissertation concludes that if an employee already has the resource loss in form of workplace loneliness, he further tries to secure resources from depletion. Therefore, he does not disidentify the organization due to workplace loneliness.

5.1.5 Hypothesis H5:

The results of this hypothesis 'Workplace loneliness mediates the relationship between value incongruence and job disengagement' are genuine and significant, as the upper limit is .0763 and lower limit is .1738 that are taken from unstandardized regression co-efficient. Both upper and lower limits are positive and there exists no zero in the boot strapped 95% interval around the indirect effect of the relationship of value incongruence and employee job disengagement through the mediating role of workplace loneliness.

Employee does not feel loneliness because he is alone at workplace but for an employee it is due to have the deprivation of belongingness which has not been fulfilled by his existing social group (ge, etin, & Top, 2018). Therefore, employee perceives the workplace less supportive and tries to withdraw himself from his

social circle (wright, 2007). Consequently, performance of employee is affected. Ozcelik and Barsade (2018) describe that people who feel workplace loneliness, they attain less relational and task resources from their colleagues and organization that are resultantly harmful for the employee's performance at workplace. Thus, they get disengage from their job.

Past literary works well support that there is strong link between workplace loneliness and job disengagement (Ozcelik&barsade, 2018; 2011). It is found in this study that value incongruence is major reason in order to develop the feeling of workplace loneliness among employees which is also proved by the present research and past studies (Wright, 2007). According to the (Deng et al., 2016) value incongruence is a predominant burden on employee. Not only an employee suppresses his values but also engages himself to organizational values that are opposite to his personal values. Therefore, he becomes pressurized when observes his colleagues and coworkers so hassle free while surviving in that misfit organizational environment comparatively. According to Wright (2007) Coworkers are also the indirect competitors. At one place, all employees have to manage the scarcity of resources of organization and everyone wants to get more on his credit. This insatiability proves detrimental to workplace camaraderie and the development of interpersonal connections. Hence, feelings of workplace loneliness develop. For example, the employee who is very passionate and devoted in his job by remaining committed to organization, he has to face difficulties while surviving in that organization where employees can upgrade his post through short cuts and impression management by grabbing hold of the minimum resources of organization in an illegal way. Thus, in organization employee feels workplace loneliness because he is unable to develop cohesion with such coworkers by compromising his own values. Jones and Hebb (2003) have identified that in his interpersonal relationship, the degree of employee's workplace loneliness depends upon the security and supports of that organization and the deprivation of this need leads them towards loneliness. Therefore, on the basis of past results, it is concluded that workplace loneliness mediates the relationship between value incongruence and job disengagement. Therefore, by establishing strong connection, managers can support those

employees who find incongruent values with them, even can enrich their confidence and level of competence in them. So, they remain motivated and committed to the organization.

5.1.6 Hypothesis H6:

This hypothesis 'Workplace loneliness mediates the relationship between value incongruence and intention to quit'is also supported by favorable results in current research. The results show significant relationship of workplace loneliness as a mediator between value incongruence and intention to quit, as the upper and lower limits are (.04, .19) indicated by the unstandardized regression co-efficient. Both are positive and there exists no zero in the bootstrapped 95% interval around the indirect effect of the relationship of value incongruence and intention to quit through mediating role of workplace loneliness.

All these results have come out with the past literary works which support the significant role of workplace loneliness as a mediator between value incongruence and intention to quit. This is already tested in past literature that value incongruence is positively associated with workplace loneliness. And workplace loneliness has the ultimate consequence in form of increment in employee's absenteeism and turnover intention. (Hackett, Bycio, &Hausdorf, 1994; Meyer, Stanley, Herscovitch, &Topolnytsky, 2002). Literature demonstrates that employee feels workplace loneliness when he is even interacting at his social level but find no closeness in his relationship up to his desired level (Ozcelik&Barsade, 2018). And for some people, the meaning of working is related to some social institution which demands the full time cooperation of coworkers (Berman, West, & Richter, 2002). Consequently, this deprivation of closeness enforces him to extract himself from such environment. Therefore, he has the high intention to quit the job.

For all human affiliation considered as equally important due to having the desire of physical and psychological well-being across the life span, including life at work (Cacioppo, Hawkley& Bernston, 2003). Workplace can develop emotional and social loneliness in some employee through some of its characteristics in turn affected

the employee attitude and wellbeing. That's why the workplace loneliness is an organizational as well personal problem and cannot be overlooked. So, managers should try to avoid the impact of deprivation in employee's relationships. Addressing the problem of workplace loneliness is great challenge for the managers, as the loneliness not only refers a person who lives alone but also a person who interacts with others by having the feeling of loneliness. So, I've identified through this research that value incongruence could be an antecedent of workplace loneliness which leads to the employee towards high intentions to quit.

5.1.7 Hypothesis H7:

This hypothesis 'Facades of conformity moderates the relationship between value incongruence and workplace loneliness; such that if facades of conformity is high than the relationship between value incongruence and workplace loneliness would be weaker' is also acknowledge through this research. As the aftereffects of the present investigation indicate unimportant relationship (B= -.17, t= -2.68, p= .007). Facades of conformity has the B coefficient estimation of -.17, which demonstrates the level of relationship. As the t esteem is -2.68, which demonstrates that the outcomes are significant. In this way, in this theory the t estimation of -2.68 shows that there is significant connection of facades of conformity as an arbitrator between value incongruence and workplace loneliness. Furthermore, the B coeffective turns out to be -.17 which demonstrates that if there is a one unit change in facades of conformity then it will bring a negative impact of 17.3% in the relationship between value incongruence and workplace loneliness by weakening the relationship. There could be many reasons for the acceptance of the hypothesis.

According to past literary works, people try to get acceptance where they work because belongingness is fundamental need of human being(Baumeister& Leary, 1995; Fiske, 2009; Ozcelik&Barsade, 2018). People try to behave in a manner so that they get valued and reduce the effect of being rejected. According to the proposed hypothesis value incongruence has a strong link with workplace loneliness, but when employee creates facades of conformity then there are less chances to feel workplace loneliness due to incongruent values. In an organization, people create

facades of conformity by creating 'false representation' of embracing the organizational values and pretending as they suppress personal values (Hewlin, 2003; 2009; Hewlin, Kim, &Song, 2016). Employee creates facades of conformity to enhance his legitimacy and social standing in the organization (Bolino, Kacmar, Turnley, &Gilstrap, 2008; Hewlin, 2009; Stormer& Devine, 2008). We therefore, expect that facades of conformity has the moderating effect upon relationship between value incongruence and workplace loneliness. If facades of conformity is high there is weaker relationship between value incongruence and workplace loneliness.

While relating it with the cultural context of Pakistan, this study is very important in order to illuminate the fact that Pakistan is power distance and restrained society (Hofstede, 1982). There is also collectivistic culture in Pakistan. Most of the time only one member supports the whole family. This financial pressure to earn livelihood for the whole family a great stress for him. So, in such restrained and power distance culture, one has to conform all rules of society. When employee starts work in some organization, he has to suppress his personal values for the security of his job. And if he is unable to suppress own values, he creates false representation to embrace organizational value system. He has to do it because of job insecurity and unemployment issues in Pakistan. Hewlin(2016) also proves through empirical study that due to job insecurity people create facades of conformity.

Another indication is that Pakistan is among the top most bribery payers as well as corruption is increasing with the rate of 77% in Pakistan (Yazdani& Siddiqi, 2013). Therefore, most of the time, people try to get promotions and bonuses through shortcuts. So, in order to support his family and to survive in organization, the employee most of the time pretends to suppress his own values and tries to create facades of conformity and masking true self by embracing the organizational value system.

5.2 Conclusion:

This study developed a domain of value incongruence and its impacton employee's negative attitudes in an organization. It is considered the most important and popular area of research in order to compete globally amongst all the emerging multinational organizations around the world. The main focus of this study is to find out the antecedents of negative employee's attitudes i.e. organization disidentification, intention to quit and job disengagement. Under study dissertation, discovered that value incongruence is the major reason of employee's negative attitudes i.e. organization disidentification, intention to quit and job disengagement. Also, this study has demonstrated the role of workplace loneliness as a mediator between the relationship of value incongruence and organization dis-identification, intention to quit and job disengagement. At the end of length, this research has inspected an exclusive task of facades of conformity as a moderator among the association of value incongruence and workplace loneliness in an organization.

Data collection for the investigation of this research was composed throughout questionnaires, which were distributed to the multiple organizations of Pakistan based on different sectors i.e educational sector, multinational companies, service sector, public and private sector. This study and the proposed hypotheses are being supported through conservation of resource theory. In total 500 questionnaires were disseminated but only 247 were used for the study reason since those 247 questionnaires were having the most appropriate and full information required for the analysis of the study.

The major involvement of this research is that this research has thrown a lot in the obtainable writing for the reason that there has been an incomplete work on research of the impact of value incongruence on the employee negative attitudes i.e. organization disidentification, job disengagement and intention to quit with workplace loneliness as mediator and facades of conformity as moderator. In this investigation, H1, H2, H3, H5 and H6, H7 are being accepted by the Pakistani setting and H4 is being rejected according to the context of Pakistan alongside the help of past writing.

5.3 Implications

5.3.1 Theoretical implications:

The present study has presented theoretical implications that can help future researchers to work further on different domains. In this present study, we have developed relationship of value incongruence and employee's negative attitudes i.e. organization disidentification, job disengagement and intention to quit. Value incongruence is about the mismatch of personal values with organizational value system. As it has demonstrated that Personal values are part of one's cognitive process which further develop the sense of perceiving, interpreting, understanding, and communicating information (Bao et al., 2013). So, people could not separate from their personal values, it is really hard for them to work in incongruent value system by suppressing their own values.

Although, in past research, incongruence has the multiple consequences such as employee's turnover, lower job satisfaction, lack in employee task proficiency and employee conflict & burnout which are the form of adverse effects of misfit environment on employees. Therefore, in present dissertation, the impact of value incongruence with employee negative attitudes i.e. organization disidentification, job disengagement and intention to quit is mainly studied which has not been touched before, with the mediating role of workplace loneliness and moderating role of facades of conformity. Value incongruence can be studied with the personality types, diversity workforce, and effects on newcomers as well as different challenging behaviors.

The study is based on theory of conservation of resource which is Broaden and build theory. So by including any other negative type of employee's attitude with value incongruence can impact differently. Current research can result differently by using ASA (attraction-selection-attrition) model (Schneider, 1987).

Moreover, workplace loneliness is used as mediator in present study to support the relationship between value incongruence and dependent variables one by one

i.e. organization disidentification, job disengagement and intention to quit respectively. Future researcher can add different mediators as ego depletion, perceived organizational support, psychological contract breach etc., and future researcher can also find out the impact of diverse workforce and value incongruence on innovative work behavior etc.

The present study has added facades of conformity as moderator on the relation ship of value incongruence and workplace loneliness. Future studies can add different contextual and depositional moderators like positive effectivity, negative effectivity to identify the possible effects on workplace loneliness and employee negative attitudes just as organization disidentification, job disengagement and intention to quit. At last, present study has not mentioned any particular industry, to establish a comprehensive framework of value incongruence. In future, researchers can select any particular industry.

5.3.2 Practical implications:

The present study has identified the positive relationships between value incongruence and dependent variables i.e. organization disidentification, job disengagement and intention to quit correspondingly. Thus, this study has elucidated some unique points that were still unnoticed and are equally important for the managers, employees and the organization as a whole. As the managers have to manage the organization environment as well as to satisfy the employees from organization and from his job, therefore, present study is of worth-mentioning for the HR managers. So that the employee can exert his all skills, abilities and knowledge on job. Thus, Findings of this research suggest that manager should reduce the element of mismatch values of employees with organization by keeping the check and balance for recruiting and hiring. Because value incongruence leads to negative attitudes of employees towards his job and organization, therefore, it is very important to design selection process that maximize the fit between organizational value system and employee's personal values (Deng et al., 2016). Consequently, Employees will feel less loneliness at workplace and then there are least chances for them to

demonstrate negative attitudes such as organization disidentification, job disengagement and intention to quit. In fact, managers should align the important axes of mismatch values both of an employee and organization.

This is mandatory to develop the culture of socialization in organization and lower the power distance culture by appreciating the employee's performance, giving him autonomy and assuring his job security. Thus, the environment will be created in which employee can effortlessly align his values with organizational value system. Moreover, employee will have less feelings of workplace loneliness. In turn, he will less likely to show organization disidentification, job disengagement and intention to quit.

This study is important from the employee's view point, because merely employee knows his personal values which are incongruent with organizational value system. So, if there is supportive management in an organization, with the help of them, employee can overcome of his feelings of workplace loneliness which will not lead him towards organization disidentification, job disengagement and intention to quit. Moreover, this thing can also cover communication gap between employees and their organization. Therefore, upper management should take actions to create the environment by designing the selection process in a way which attract the employees of similar values. This will be helpful for the managers as well as employees to reduce incongruence values.

Secondly, employee who creates high facades of conformity by developing the ability to suppress personal values and prioritizing organizational values make him less stressful. Thus, through verbal and non-verbal gestures, the employee's creation of facades of conformity affect his feelings of workplace loneliness such as having the ability to mask his own true self and embracing organizational values

As COR theory demonstrates that an individual creates the world in order to survive happily. Accordingly, we conclude that employee who have high facades of conformity can easily suppress personal values by avoiding his resource depletion and thus he doesn't develop the feelings of workplace loneliness. For example, organization has to change its environment according to the market demand and

instability and when there is changing in the environment of organization, sometime, it becomes difficult for an employee to adjust himself with new organizational environment (Hewlin, 2003). So, he creates facades of conformity to hint others that he is best able to adapt this change, in this way he tries to conceal his feelings regarding workplace loneliness. An employee who has low facades of conformity to cope with this new organizational environment in comparison to those who are best able to adjust, therefore, he is alone at workplace. Hence, the feelings of loneliness has developed in him. In turn, he will show the negative attitudes i.e. organization disidentification, job disengagement and intention to quit. Past literature elucidate that if managers and organization support their employees, then employees will have the autonomy for decision making. Due to which, he will relate himself with organization and will be satisfied with his job. This relatedness and satisfaction lead employees towards internalizing the organizational values (Greguras&Diefendorff, 2009; Lynch, Plant, & Ryan, 2005). Sequentially, for an employee, there will be less chance to develop the feelings of loneliness which is the root cause of employee's negative attitudes.

5.4 Limitations and Future Research:

Time lag data collection method is applied in current study in order to get more significant results. Data has been collected in two time lags t1 and t2 but due to the time shortage it was hard to recover the whole data. It was the major reason of small sample size. Another limitation is the use of convenience sampling. Convenience sampling is used to collect data randomly from a large population. Therefore, it is hard for a researcher to generalize current study results because of its small sample size, limited geographical and convenience sampling procedure. Despite of small sample size, the current study brings several shortcomings that can be covered by the future researchers.

Data were collected only from 2 cities of Pakistan i.e. Faisalabad and Islamabad. Secondly, it is collected from various industries and multiple sectors but this study

needs to research in future from some specific industrial area such as only multinational companies of Pakistan.

Thirdly, the study was conducted only in Pakistan that could raise the question of cultural influence. So, future researchers can test these relationships in other cultures or countries.

The present study has not measured current relationships with categorically the new hiring and their job effects due to values incongruence. Future researchers can take this into consideration to get some authentic results.

At last, current study has only taken into account the conditional factors such as facades of conformity for enhancing the relationship between value incongruence and workplace loneliness. Future researchers can investigate other contextual and conditional factors such as positive effectivity, perceived organizational support, etc.

- Alexander, M., & Hegarty, J. R. (2000). Measuring staff burnout in a community home. The British Journal of Development Disabilities, 46(90), 51 62.
- Amos, E. A., & Weathington, B. L. (2008). An analysis of the relation between employee Organization value congruence and employee attitudes. The journal of psychology, 142(6), 615 632.
- Arthur Jr, W., Bell, S. T., Villado, A. J., & Doverspike, D. (2006). The use of person organization fit in employment decision making: an assessment of its criterion related validity. Journal of applied psychology, 91(4), 786.
- Ashforth, B. E., & Mael, F. (1989). Social identity theory and the organization.

 Academy of management review, 14(1), 20 39.
- Bakker, A. B., & Demerouti, E. (2007). The job demands resources model: State of the art. Journal of managerial psychology, 22(3), 309 328.
- Bao, Y., Vedina, R., Moodie, S., & Dolan, S. (2013). The relationship between value incongruence and individual and organizational well being outcomes: an exploratory study among Catalan nurses. Journal of advanced nursing, 69(3), 631 641.
- Baron, R. M., & Kenny, D. A. (1986). The moderator mediator variable distinction in social psychological research: Conceptual, strategic, and statistical considerations. Journal of personality and social psychology, 51(6), 1173.
- Baron, R. M., & Kenny, D. A. (1986). The moderator mediator variable distinction in social psychological research: Conceptual, strategic, and statistical considerations. Journal of personality and social psychology, 51(6), 1173.

Whetten, & P. C. Godfrey (Eds.), Identity in organizations: Building theory through conversations (pp. 245-256). Thousand Oaks, CA: Sage

- Baumeister, R. F., & Leary, M. R. (1995). The need to belong: desire for interpersonal attachments as a fundamental human motivation. Psychological bulletin, 117(3), 497.
- Bentein, K., Guerrero, S., Jourdain, G., & Chnevert, D. (2017). Investigating occupational disidentification: a resource loss perspective. Journal of Managerial Psychology, 32(8), 530 546.
- Berman, E. M., West, J. P., & Richter, Jr, M. N. (2002). Workplace relations: Friendship patterns and consequences (according to managers). Public Administration Review, 62(2), 217 230.
- Bermiss, Y. S., & McDonald, R. (2018). Ideological Misfit? Political Affiliation and Employee Departure in the Private Equity Industry. Academy of Management Journal, (ja).
- Bolino, M. C., Kacmar, K. M., Turnley, W. H., & Gilstrap, J. B. (2008). A multi
 level review of impression management motives and behaviors. Journal of
 Management, 34(6), 1080 1109.
- Brewer, M. B. (1991). The social self: On being the same and different at the same time. Personality and social psychology bulletin, 17(5), 475 482.
- Brown, R., & Williams, J. (1984). Group identification: The same thing to all people?. Human Relations, 37(7), 547 564.
- Cable, D. M., & DeRue, D. S. (2002). The convergent and discriminant validity of subjective fit perceptions. Journal of applied psychology, 87(5), 875.
- Cable, D. M., & Judge, T. A. (1996). Person organization fit, job choice decisions, and organizational entry. Organizational behavior and human decision processes, 67(3), 294 311.
- Cable, D. M., & Kay, V. S. (2012). Striving for self verification during organizational entry. Academy of Management Journal, 55(2), 360 380.

Cable, D. M., Gino, F., & Staats, B. R. (2013). Breaking them in or eliciting their best? Reframing socialization around newcomers authentic self - expression. Administrative Science Quarterly, 58(1), 136.

- Cacioppo, J. T., & Hawkley, L. C. (2009). Perceived social isolation and cognition.

 Trends in cognitive sciences, 13(10), 447 454.
- Cacioppo, J. T., & Patrick, W. (2008). Loneliness: Human nature and the need for social connection. WW Norton & Company.
- Cacioppo, J. T., Hawkley, L. C., & Berntson, G. G. (2003). The anatomy of loneliness. Current directions in psychological science, 12(3), 71 74.
- Cennamo, L., & Gardner, D. (2008). Generational differences in work values, outcomes and person organization values fit. Journal of Managerial Psychology, 23(8), 891 906.
- Chatman, J. A. (1989). Improving interactional organizational research: A model of person organization fit. Academy of management Review, 14(3), 333 349.
- Chatman, J. A. (1991). Matching people and organizations: Selection and socialization in public accounting firms. Administrative Science Quarterly, 36, 459-484.
- Chiaburu, D. S., Cho, I., & Thundiyil, T. (2017). What Predicts Individuals' Disidentification? The Joint Effect of Fearful Attachment and Social and Economic Exchanges. Journal of Organizational Psychology, 17(2), 111.
- Church, M. A., Elliot, A. J., & Gable, S. L. (2001). Perceptions of classroom environment, achievement goals, and achievement outcomes. Journal of educational psychology, 93(1), 43.
- Colarelli, S. M. (1984). Methods of communication and mediating processes in realistic job previews. Journal of applied psychology, 69(4), 633.
- Cooper Thomas, H. D., & Wright, S. (2013). Person environment misfit: The neglected role of social context. Journal of Managerial Psychology, 28(1), 21 37.

Demerouti, E., Bakker, A. B., Nachreiner, F., & Schaufeli, W. B. (2001). The job demands - resources model of burnout. Journal of Applied psychology, 86(3), 499.

- Demerouti, E., Mostert, K., & Bakker, A. B. (2010). Burnout and work engagement: a thorough investigation of the independency of both constructs. Journal of occupational health psychology, 15(3), 209.
- Deng, H., Wu, C. H., Leung, K., & Guan, Y. (2016). Depletion from Self Regulation: A Resource based Account of the Effect of Value Incongruence. Personnel Psychology, 69(2), 431 465.
- DiSanza, J. R., & Bullis, C. (1999). Everybody Identitiefies with Smokey the Bear Employee Responses to Newsletter Identification Inducements at the US Forest Service. Management Communication Quarterly, 12(3), 347 399.
- Dolan S.L. (2011) Coaching by Values: A guide to success in the life of business and the business of life. I Universe, Bloomington, IN.
- Dukerich, J. M., Kramer, R., & McLean Parks, J. (1998). The dark side of organizational identification. In D. A.
- Dutton, J. E., Dukerich, J. M., & Harquail, C. V. (1994). Organizational images and member identification. Administrative science quarterly, 239 263.
- Edwards, I. R., & Shipp, A. I. (2007). The relationship between person environment fit and outcomes: An integrative. Perspectives on organizational fit, 209.
- Edwards, J. R., & Cable, D. M. (2009). The value of value congruence. Journal of Applied Psychology, 94(3), 654.
- Elangovan, A. R. (2001). Causal ordering of stress, satisfaction and commitment, and intention to quit: a structural equations analysis. Leadership & Organization Development Journal, 22(4), 159 165.
- Elsbach, K. D. (1999). An expanded model of organizational identification. Research in Organizational Behavior, 21, 163-200

Elsbach, K. D., & Bhattacharya, C. B. (2001). Defining who you are by what you're not: Organizational disidentification and the National Rifle Association. Organization Science, 12(4), 393 - 413.

- Erdogan, B., & Bauer, T. N. (2009). Perceived overqualification and its outcomes: The moderating role of empowerment. Journal of Applied Psychology, 94(2), 557.
- Firth, L., Mellor, D. J., Moore, K. A., & Loquet, C. (2004). How can managers reduce employee intention to quit? Journal of managerial psychology, 19(2), 170 187.
- Follmer, E. H., Talbot, D. L., Kristof Brown, A. L., Astrove, S. L., & Billsberry, J. (2018). Resolution, relief, and resignation: A qualitative study of responses to misfit at work. Academy of Management Journal, 61(2), 440 465.
- Fulford, K. W. M., Thornton, T., Graham, G., & Graham, G. (2006). Oxford textbook of philosophy and psychiatry (Vol. 676). Oxford: Oxford University Press.
- Grant, A. M., & Ashford, S. J. (2008). The dynamics of proactivity at work. Research in organizational behavior, 28, 3 - 34.
- Greguras, G. J., & Diefendorff, J. M. (2009). Different fits satisfy different needs: Linking person - environment fit to employee commitment and performance using self - determination theory. Journal of applied psychology, 94(2), 465.
- Hackett, R. D., Bycio, P., & Hausdorf, P. A. (1994). Further assessments of Meyer and Allen's (1991) three component model of organizational commitment. Journal of applied psychology, 79(1), 15.
- Hawkley, L. C., & Cacioppo, J. T. (2010). Loneliness matters: a theoretical and empirical review of consequences and mechanisms. Annals of behavioral medicine, 40(2), 218 227.
- Heinrich, L. M., & Gullone, E. (2006). The clinical significance of loneliness: A literature review. Clinical psychology review, 26(6), 695 718.
- Heinrich, L. M., & Gullone, E. (2006). The clinical significance of loneliness: A literature review. Clinical psychology review, 26(6), 695 718.

Hewlin, P. F. (2003). And the award for best actor goes to: Facades of conformity in organizational settings. Academy of Management Review, 28(4), 633 - 642.

- Hewlin, P. F. (2009). Wearing the cloak: antecedents and consequences of creating facades of conformity. Journal of Applied Psychology, 94(3), 727.
- Hewlin, P. F., Dumas, T. L., & Burnett, M. F. (2017). To thine own self be true? Facades of conformity, values incongruence, and the moderating impact of leader integrity. Academy of Management Journal, 60(1), 178 199.
- Hewlin, P. F., Kim, S. S., & Song, Y. H. (2016). Creating facades of conformity in the face of job insecurity: A study of consequences and conditions. Journal of Occupational and Organizational Psychology, 89(3), 539 567.
- Hinkin, T. R. (1998). A brief tutorial on the development of measures for use in survey questionnaires. Organizational research methods, 1(1), 104 121.
- Hobfoll, S. E. (1998). The Plenum series on stress and coping. Stress, culture, and community: The psychology and philosophy of stress.
- Hobfoll, S. E. 1989. Conservation of resources: A new attempt at conceptualizing stress. American Psychologist, 44: 513 524.
- Hobfoll, S. E., & Shirom, A. (2001). Conservation of resources theory: Applications to stress and management in the workplace.
- Hockey, G. R. J. (1993). Cognitive energetical control mechanisms in the management of work demands and psychological health.
- Hofstede, G. (1982). Dimensions of national cultures. Diversity and unity in cross cultural psychology, 173 187.
- Hogg, M. A., D. Abrams. (1988). Social identification: A Social Psychology of Intergroup Relations and Group Processes. Routledge.
- Hom, P. W., & Kinicki, A. J. (2001). Toward a greater understanding of how dissatisfaction drives employee turnover. Academy of Management journal, 44(5), 975 - 987.

Hom, P. W., Caranikas - Walker, F., Prussia, G. E., & Griffeth, R. W. (1992).
A meta - analytical structural equations analysis of a model of employee turnover. Journal of Applied Psychology, 77(6), 890.

- Hyln, U., Kjellin, L., Pelto Piri, V., & Warg, L. E. (2017). Psychosocial work environment within psychiatric inpatient care in Sweden: Violence, stress, and value incongruence among nursing staff. International journal of mental health nursing.
- Igbaria, M., & Greenhaus, J. H. (1992). Determinants of MIS employees' turnover intentions: a structural equation model. Communications of the ACM, 35(2), 34 49.
- Jones, W. H., & Hebb, L. (2003). The experience of loneliness: Objective and subjective factors. The International Scope Review, 5(9), 41 68.
- Jones, W. H., Hobbs, S. A., & Hockenbury, D. (1982). Loneliness and social skill deficits. Journal of personality and social psychology, 42(4), 682.cc
- Kahn, W. A. (1990). Psychological conditions of personal engagement and disengagement at work. Academy of management journal, 33(4), 692 724.
- Kahn, W. A. (1992). To be fully there: Psychological presence at work. Human relations, 45(4), 321 349.
- Karasek Jr, R. A. (1979). Job demands, job decision latitude, and mental strain: Implications for job redesign. Administrative science quarterly, 285 - 308.
- Killeen, C. (1998). Loneliness: an epidemic in modern society. Journal of advanced nursing, 28(4), 762 770.
- Kreiner, G. E., & Ashforth, B. E. (2004). Evidence toward an expanded model of organizational identification. Journal of organizational Behavior, 25(1), 1 - 27.
- Kristof, A. L. (1996). Person organization fit: An integrative review of its conceptualizations, measurement, and implications. Personnel psychology, 49(1), 1 49

Kristof - Brown, A. L., Zimmerman, R. D., & Johnson, E. C. (2005). CON-SEQUENCES OF INDIVIDUALS'FIT AT WORK: A META - ANALYSIS OF PERSON JOB, PERSON ORGANIZATION, PERSON GROUP, AND PERSON SUPERVISOR FIT. Personnel psychology, 58(2), 281 - 342.

- Kristof Brown, A., & Guay, R. P. (2011). Person environment fit. In S.
 Zedeck (Ed.), APA handbook of industrial and organizational psychology:
 Maintaining, expanding, and contracting the organization, Vol. 3 (pp. 3 50). Washington, DC: American Psychological Association.
- Lachman, R. (1988). Factors influencing workers' orientations: A secondary analysis of Israeli data. Organization studies, 9(4), 497 510.
- Lauver, K. J., & Kristof Brown, A. (2001). Distinguishing between employees' perceptions of person job and person organization fit. Journal of vocational behavior, 59(3), 454 470.
- Lawrence, P. R., & Nohria, N. (2002). Driven: How human nature shapes our choices (Vol. 2). San Francisco: Jossey Bass.
- Lee, T. W., Mitchell, T. R., Wise, L., & Fireman, S. (1996). An unfolding model of voluntary employee turnover. Academy of Management journal, 39(1), 5 36.
- Liu, W., Zhu, R., & Yang, Y. (2010). I warn you because I like you: Voice behavior, employee identifications, and transformational leadership. The Leadership Quarterly, 21(1), 189 202.
- Lopez, F. G., & Rice, K. G. (2006). Preliminary development and validation of a measure of relationship authenticity. Journal of Counseling Psychology, 53(3), 362.
- Lynch Jr, M. F., Plant, R. W., & Ryan, R. M. (2005). Psychological needs and threat to safety: Implications for staff and patients in a psychiatric hospital for youth. Professional Psychology: Research and Practice, 36(4), 415.
- Magnusson, D. (1977). Interactional psychology: Present status and future prospects.

 Personality at cross roads: Current issued in international psychology, 3 31.

Masi, C. M., Chen, H. Y., Hawkley, L. C., & Cacioppo, J. T. (2011). A meta-analysis of interventions to reduce loneliness. Personality and Social Psychology Review, 15(3), 219 - 266

- Maslach, C., Jackson, S. E., & Leiter, M. P. (1996). Maslach Burnout Inventory Manual, 3rd edn. Mountain View, CA: CPP.
- Maslach, C., Schaufeli, W. B., & Leiter, M. P. (2001). Job burnout. Annual review of psychology, 52(1), 397 422.
- Maynard, D. C., & Parfyonova, N. M. (2013). Perceived overqualification and withdrawal behaviours: Examining the roles of job attitudes and work values.

 Journal of Occupational and Organizational Psychology, 86(3), 435 455.
- Meyer, J. P., Stanley, D. J., Herscovitch, L., & Topolnytsky, L. (2002). Affective, continuance, and normative commitment to the organization: A meta-analysis of antecedents, correlates, and consequences. Journal of vocational behavior, 61(1), 20 52.
- Moore, B. 2010. The worst generation? Accessed on February 1, 2015 at http://nypost.com/2010 worst generation/
- Moore, J. E., & Burke, L. A. (2002). How to turn around turnover culture 'in IT. Communications of the ACM, 45(2), 73 78.
- Moore, K. A. (2001). Hospital restructuring: impact on nurses mediated by social support and a perception of challenge. Journal of Health and Human Services Administration, 490 516.
- Naus, F., van Iterson, A., & Roe, R. A. (2007). Value incongruence, job autonomy, and organization based self esteem: A self based perspective on organizational cynicism. European Journal of Work and Organizational Psychology, 16(2), 195 219.
- Nembhard, I. M., & Edmondson, A. C. (2006). Making it safe: The effects of leader inclusiveness and professional status on psychological safety and improvement efforts in health care teams. Journal of Organizational Behavior, 27(7), 941 966.

Ning, N., & Zhaoyi, L. (2017). Psychological contract breach, organizational disidentification, and employees' unethical behavior: Organizational ethical climate as moderator. Social Behavior and Personality: an international journal, 45(9), 1409 - 1424.

- ge, E., etin, M., & Top, S. (2018). The effects of paternalistic leadership on workplace loneliness, work family conflict and work engagement among air traffic controllers in Turkey. Journal of Air Transport Management, 66, 25 35.
- O'Reilly, C. A., & Chatman, J. A. (1996). Culture as social control: Corporations, cults, and commitment.
- Ozcelik, H., & Barsade, S. (2011, January). Work loneliness and employee performance. In Academy of management proceedings (Vol. 2011, No. 1, pp. 1 6). Briarcliff Manor, NY 10510: Academy of Management.
- Ozcelik, H., & Barsade, S. (2018). NO EMPLOYEE AN ISLAND: WORKPLACE LONELINESS AND JOB PERFORMANCE. Academy of Management Journal, amj 2015.
- Parker, S. K., Bindl, U. K., & Strauss, K. (2010). Making things happen: A model of proactive motivation. Journal of management, 36(4), 827 856.
- Parry, G. (1986). Paid employment, life events, social support, and mental health in working class mothers. Journal of Health and Social Behavior, 193 208.
- Pearlin, L. I., & Schooler, C. (1978). The structure of coping. Journal of health and social behavior, 2 21.
- Pitts, R. E., & Woodside, A. G. (1991). Special issue: Examining the structure of personal values and consumer decision making. Journal of Business Research, 22(2), 91 93.
- Pratt, M. G. (1998). Central questions in organizational identification. Identity in organizations, 171 207.
- Pratt, M. G. (2000). The good, the bad, and the ambivalent: Managing identification among Amway distributors. Administrative Science Quarterly, 45(3), 456 493.

Preacher, K. J., & Hayes, A. F. (2004).SPSS and SAS procedures for estimating indirect effects in mediation models. Behavior research methods, 36(4), 717 - 731.

- Rani, H., Arain, G. A., Kumar, A., & Shaikh, I. R. (2018). Interplay between trust and distrust in the workplace: examining the effect of psychological contract breach on organizational disidentification. Journal of Asia Business Studies, 12(1), 1 16.
- Rastogi, A., Pati, S. P., Krishnan, T. N., & Krishnan, S. (2018). Causes, Contingencies, and Consequences of Disengagement at Work: An Integrative Literature Review. Human Resource Development Review, 17(1), 62 94.
- Ren, T., & Hamann, D. J. (2015). Employee value congruence and job attitudes: the role of occupational status. Personnel Review, 44(4), 550 566.
- Rich, B. L., Lepine, J. A., & Crawford, E. R. (2010). Job engagement: Antecedents and effects on job performance. Academy of management journal, 53(3), 617 635.
- Roberts, L. M. (2005). Changing faces: Professional image construction in diverse organizational settings. Academy of management review, 30(4), 685 711.
- Rook, K. S. (1984). Research on social support, loneliness, and social isolation: Toward an integration. Review of Personality & Social Psychology.
- Rosenbaum, M., & Ben Ari Smira, K. (1986). Cognitive and personality factors in the delay of gratification of hemodialysis patients. Journal of Personality and Social Psychology, 51(2), 357.
- Rosenberg, M. (1965). Rosenberg self esteem scale (RSE). Acceptance and commitment therapy. Measures package, 61, 52.
- Russell, D., Peplau, L. A., & Cutrona, C. E. (1980). The revised UCLA Loneliness Scale: Concurrent and discriminant validity evidence. Journal of personality and social psychology, 39(3), 472 480.
- Ryan, R. M., LaGuardia, J. G., & Rawsthorne, L. J. (2005). Self complexity and the authenticity of self aspects: Effects on well being and resilience to stressful events. North American Journal of Psychology, 7(3), 431.

Schachter, S. (1959). The psychology of affiliation: Experimental studies of the sources of gregariousness.

- Schaufeli, W. B., & Bakker, A. B. (2004). Job demands, job resources, and their relationship with burnout and engagement: A multi sample study. Journal of organizational Behavior, 25(3), 293 315.
- Schneider, B., Hall, D. T., & Nygren, H. T. (1971). Self image and job characteristics as correlates of changing organizational identification. Human Relations, 24(5), 397 416.
- Schneider, B., Kristof Brown, A., Goldstein, H. W., & Smith, D. B. (1997). What is this thing called fit. International handbook of selection and assessment, 55(6), 393 412.
- Schuh, S. C., Van Quaquebeke, N., Keck, N., Gritz, A. S., De Cremer, D., & Xin, K. R. (2016). Does it take more than ideals? How counter ideal value congruence shapes employees trust in the organization. Journal of Business Ethics, 1 17.
- Scroggins, W. A. (2007). An examination of the additive versus convergent effects of employee perceptions of fit. Journal of Applied Social Psychology, 37(7), 1649 1665.
- Siegrist, J. (1996). Adverse health effects of high effort/low reward conditions.

 Journal of occupational health psychology, 1(1), 27.
- Simbula, S., & Guglielmi, D. (2010). Depersonalization or cynicism, efficacy or inefficacy: what are the dimensions of teacher burnout? European journal of psychology of education, 25(3), 301 314.
- Spanjol, J., Tam, L., & Tam, V. (2015). Employer employee congruence in environmental values: An exploration of effects on job satisfaction and creativity.

 Journal of Business Ethics, 130(1), 117 130.
- Steele, C. M., & Aronson, J. (1995). Stereotype threat and the intellectual test performance of African Americans. Journal of personality and social psychology, 69(5), 797.

Sthapit, A. (2010). Employee misfits: An emerging issue in HR acquisition. Touchstone (Nashville, Tenn.), 5, 68 - 70.

- Stormer, F., & Devine, K. (2008). Acting at work: Facades of conformity in academia. Journal of Management Inquiry, 17(2), 112 134.
- Suar, D., & Khuntia, R. (2010). Influence of personal values and value congruence on unethical practices and work behavior. Journal of Business Ethics, 97(3), 443 460.
- Terborg, J. R. (1981). Interactional psychology and research on human behavior in organizations. Academy of Management Review, 6(4), 569 576.
- Tong, J., Wang, L., & Peng, K. (2015). From person environment misfit to job burnout: Theoretical extensions. Journal of Managerial Psychology, 30(2), 169 182.
- Vandenberghe, C. (1999). Organizational culture, person culture fit, and turnover: A replication in the health care industry. Journal of Organizational Behavior: The International Journal of Industrial, Occupational and Organizational Psychology and Behavior, 20(2), 175 - 184.
- Verquer, M. L., Beehr, T. A., & Wagner, S. H. (2003). A meta analysis of relations between person organization fit and work attitudes. Journal of vocational behavior, 63(3), 473 - 489.
- Vogel, R. M., Rodell, J. B., & Lynch, J. W. (2016). Engaged and productive misfits: How job crafting and leisure activity mitigate the negative effects of value incongruence. Academy of Management Journal, 59(5), 1561 - 1584.
- Wan Huggins, V. N., Riordan, C. M., & Griffeth, R. W. (1998). The development and longitudinal test of a model of organizational identification. Journal of Applied Social Psychology, 28(8), 724 - 749.
- Weiss, H. M., Suckow, K., & Cropanzano, R. (1999). Effects of justice conditions on discrete emotions. Journal of Applied Psychology, 84(5), 786.
- Werfhorst, H. van de y S. Hofstede (2007), Cultural capital or relative risk aversion? Two mechanisms for educational inequality compared. The British Journal of Sociology, 58(3), 391 414.

Wheeler, A. R., Coleman Gallagher, V., Brouer, R. L., & Sablynski, C. J. (2007). When person - organization (mis) fit and (dis) satisfaction lead to turnover: The moderating role of perceived job mobility. Journal of Managerial Psychology, 22(2), 203 - 219.

- Whetten, D.A. (2007) a critique of organizational identity scholarship: challenging the uncritical use of social identity theory when social identities are also social actors, in Bartel, C.A., Blader, S. and Wrzesniewski, A. (Eds.): Identity and the Modern Organization, Lawrence Erlbaum, Mahwah, NJ
- White, P., Edwards, N., & Townsend White, C. (2006). Stress and burnout amongst professional carers of people with intellectual disability: another health inequity. Current opinion in psychiatry, 19(5), 502 507.
- Worden, J. W., & Sobel, H. J. (1978). Ego strength and psychosocial adaptation to cancer. Psychosomatic Medicine.
- Wright, S. L., Burt, C. D., & Strongman, K. T. (2006). Loneliness in the work-place: Construct definition and scale development.
- Yazdani, N., & Siddiqi, A. F. Hofstedes Cultural Model, LMX and Pakistani Historic - socio - political Discourse: An Analytical Critique.
- Zagenczyk, T. J., Gibney, R., Few, W. T., & Scott, K. L. (2011). Psychological contracts and organizational identification: The mediating effect of perceived organizational support. Journal of Labor Research, 32(3), 254 281.

Appendix

Appendix-A

Questionnaire

DEPARTMENT OF BUSINESS ADMINISTRATION Faculty of Business Administration Social Sciences

CUST

Dear Participant,

I am student of MS Management Sciences at Capital University of Science and Technology. I am conducting a research on "outcomes of Person-organisation Misfit; examining the mechanism through workplace loneliness and the conditional effects of facades of conformity". You can help me by completing the attached questionnaire. I will appreciate your participation in my study and I assure that your responses will be held confidential and will only be used for educational purposes.

Sincerely,

Ayesha Babar

Name of the organization: Employee ID: Employee name Section 1:														
Gender:				1 Male		F	2 emale	e						
Age:	Le	1 Less than 25			2 3 25-30 31-34			4 35-40)	5 41-44		6 45-50	7 51 &a	
Education: 1 Matric		:	2 Intermed			3 Bachelors		4 Maste	rs	5 Doctor	rate			
Organization tenure:				1-3	1 years	4-6	2 year	's	7-9	3 years	10-1	4 12 years	13	5 & more
Job tenure:	Г		1		2	2		3		4		5]

7-9 years

T1

Employee questionnaire

4-6 years

Organi	zation	size:
--------	--------	-------

(M	en	ıbe	rs)

1-3 years

				-	-	ı
1	2	3	4	5	6	ı
Less than 20	21-40	41-60	61-80	81-100	More than 100	

10-12 years

13 & more

			Employee Questionnaire		1	Γ1				
Emp	lame of the organization: Employee ID: mployee name ection 2:									
1= 9	Strongly Disagree	2= Disagree	3= Neither Agree nor Disagree	4= Agree	5= Strongly Agree				•	
1.	The things that I v values.	alue in my life are v	ery similar to the things that m	y organization	1	2	3	4	5	
2.	My personal values match with my organization's values and culture					2	3	4	5	
3.	My organization's life.	ly organization's values and culture provide a good fit with the things that I value is fe.					3	4	5	

Section 3:

1= Strongly Disagree	2= Disagree	3= Neither Agree nor Disagree	4= Agree	5= Strongly Agree
----------------------	-------------	----------------------------------	----------	-------------------

1.	I don't share certain things about myself in order to fit in at work.	1	2	3	4	5
2.	I suppress personal values that are different from those of the organization.	1	2	3	4	5
3.	I withhold personal values that conflict with organizational values	1	2	3	4	5
4.	I don't "play politics" by pretending to embrace organizational values.	1	2	3	4	5
5.	I behave in a manner that reflects the organization's value system even though it is inconsistent with my personal values.	1	2	3	4	5
6.	I say things that I don't really believe at work.	1	2	3	4	5

	Employee Questionnaire	T2
Name of the organization:Employee name	Employee ID:	
Section 4:		

1=	1= Strongly Disagree 2= Disagree 3= Neither Agree nor Disagree 4= Agree						5= Strongly Agree							
1.	I feel in tune with	h my coworkers. (r))		1	2	3	4	5					
2.	I lack companior	nship at my work.			1	2	3	4	5					
3.	There is no one I	can turn to in this	organization		1	2	3	4	5					
4.	I do not feel alon	ie in my organizatio	on. (r)		1	2	3	4	5					
5.	When I am with	coworkers, I feel pa	art of a group of friends. (r)		1	2	3	4	5					
6.	I have a lot in co	mmon with the cov	vorkers around me. (r)		1	2	3	4	5					
7.	I am no longer cl	ose to anyone in th	is organization.		1	2	3	4	5					
8.	My interests and	ideas are not share	d by the coworkers around m	e.	1	2	3	4	5					
9.	I am an outgoing	person. (r)			1	2	3	4	5					
10.	In this organizati	on, there are peopl	e I feel close to. (r)		1	2	3	4	5					
11.	I feel left out in t	his organization.			1	2	3	4	5					
12.	My social relatio	nships in this organ	ization are superficial.		1	2	3	4	5					
13.	No one really kn	ows me well in this	organization.		1	2	3	4	5					
14.	I feel isolated fro	m my coworkers			1	2	3	4	5					
15.	In this organizati	on, I can find comp	oanionship when I want it. (r)		1	2	3	4	5					
16.	There are people	who really underst	and me in this workplace. (r)		1	2	3	4	5					
17.	I am unhappy be	ing so withdrawn ir	n my organization.		1	2	3	4	5					
18.	People in this org	ganization are arou	nd me but not with me.		1	2	3	4	5					
19.	There are people I can talk to at my work. (r)					2	3	4	5					
20.	There are people	I can turn to in this	organization.(r)		1	2	3	4	5					

Section 5:

3.

1= Strongly Disagree		rongly Disagree	2= Disagree	2= Disagree 3= Neither Agree nor Disagree		5	= Str	Strongly Agree		
	1. If I have my own way, I will be working for (name of bank) one year from now ®					1	2	3	4	5
	2. I frequently think of quitting my job					1	2	3	4	5

I am planning to search for a new job during the next 12 months

Section 6:

1= St	rongly Disagree	Strongly Disagree 2= Disagree 3= Neither Agree nor Disagree 4= A							
1.	I always find ne	ew and interesting as	pects in my work (r).		1	2	3	4	5
2.	There are days	when I feel tired bef	ore I arrive at work.		1	2	3	4	5
3.	It happens more	and more often that	t I talk about my work in a nega	tive way.	1	2	3	4	5
4.	After work, I ter better.	nd to need more time	e than in the past in order to rela	ax and feel	1	2	3	4	5
5.	I can tolerate th	e pressure of my wo	rk very well (r).		1	2	3	4	5
6.	Lately, I tend to	think less at work a	nd do my job almost mechanica	ılly.	1	2	3	4	5
7.	I find my work	to be a positive chall	lenge (r)		1	2	3	4	5
8.	During my worl	k, I often feel emotic	onally drained.		1	2	3	4	5
9.	Over time, one	can become disconn	ected from this type of work.		1	2	3	4	5
10.	After working,	I have enough energ	y for my leisure activities (r)		1	2	3	4	5
11.	Sometimes I fee	el sickened by my w	ork tasks.		1	2	3	4	5
12.	After my work,	I usually feel worn	out and weary		1	2	3	4	5
13.	This is the only	type of work that I o	an imagine myself doing (r).		1	2	3	4	5
14.	Usually, I can n	nanage the amount o	f my work well (r).		1	2	3	4	5
15.	I feel more and	more engaged in my	work (r).		1	2	3	4	5
16.	When I work, I	usually feel energize	ed (r).		1	2	3	4	5

Section 7:

1= Strongly Disagree		2= Disagree		4= Agree	5=	Stro	ngly /	Agree		
1.	I am embarrass	sed to be part of this	organization		1	2	3	4	5	
2.	This organization does shameful things						3	4	5	
3.	I have tried to l	keep the organization	on I work for a secret from pe	ople I meet	1	2	3	4	5	
4.	I find this organization to be disgraceful					2	3	4	5	
5.	. I want people to know that I disagree with how this organization behaves					2	3	4	5	
6	I have been ashamed of what goes on in this organization						3	4	5	